Central Georgia Technical College

Local Board of Directors Meeting

AGENDA

Wednesday, August 10, 2022
A Building Board Room – Macon Campus
10:30 a.m. – 12:00 p.m.

| Call to Order | Dr. Avis Williams | | | |
|---|---------------------------|--|--|--|
| Invocation and Pledge of Allegiance | | | | |
| Nominating Committee Report | Mr. Mike Couch | | | |
| New Board Member Oath of Office | Mayor Eric Wilson | | | |
| Approval of Minutes | Dr. Avis Williams | | | |
| Division Reports | | | | |
| Academic Affairs | Dr. Amy Holloway | | | |
| Administrative Services | Dr. Ivan Allen | | | |
| Adult Education | Ms. Brenda Brown | | | |
| Economic Development | Ms. Andrea Griner | | | |
| Executive Vice President | | | | |
| Enrollment/Marketing/PR | Dr. Janet Kelly | | | |
| Global Initiatives Update | Mr. JoBen Rivera-Thompson | | | |
| Facilities/Satellite Operations | Mr. Jeff Scruggs | | | |
| VECTR Center | Col. Don Layne (Ret.) | | | |
| Institutional Advancement | Ms. Tonya McClure | | | |
| Institutional Effectiveness | Ms. Deborah Burks | | | |
| Student Affairs | Dr. Craig Jackson | | | |
| President's Report | Dr. Ivan Allen | | | |
| Old Business | Dr. Avis Williams | | | |
| New Business | Dr. Avis Williams | | | |

<u>Adjourn</u>

Central Georgia Technical College Board of Directors Local Board Meeting

Friday, May 6, 2022 10:00 a.m. – 10:30 a.m.

VIP Room – Macon Coliseum (Graduation)

In Attendance

Allen, Ivan O'Neal, Kathy

Bailey, Karen Redding-Andrews, Karla

Brown, Brenda Scruggs, Jeff
Couch, Mike Siniard, Michelle
Griner, Andrea Steele, Danielle
Hart, Sr., Sam Williams, Avis
Holloway, Amy Wilson, Eric

McClure, Tonya

I. Call to Order

Mr. Mike Couch called the meeting to order at 10:03 a.m.

II. Approval of Minutes

The March meeting minutes were approved.

III. Division Reports

Dr. Michelle Siniard provided a financial update and presented the proposed FY2023 budget for the College, and the Board unanimously agreed to affirm the budget.

IV. Meeting Adjourned

The Board of Directors meeting was adjourned at 10:14 a.m.



Academic Affairs Update CGTC Board of Directors Meeting

Report Date: July 29, 2022

Meeting Date: August 10, 2022

Prepared By: Dr. Amy Holloway, Vice President for Academic Affairs

Academic Affairs

On Thursday, July 21, Dr. Holloway and the Deans hosted a Macon campus visit from Middle Georgia State provost Dr. David Jenks, MGA associate provosts and Deans to review current articulation agreements and to discuss additional opportunities for transfer partnerships. MGA was invited to participate in upcoming "Transfer Tuesday" activities for CGTC students being planned for fall semester.

Academic Affairs-Library Services

On Friday, July 15, Library Services partnered with Keeping Macon Bibb Beautiful and CGTC's REACH program to pick up 2 dozen bags of trash, tires, and other road debris from Brad Walsh Pkwy.

Clinical Lab Technology

Six graduates of the Clinical Lab Technology program have taken and passed the ASCP licensure exam (100% pass rate). The program's Year 5 Interim Report was submitted in the spring to the National Accrediting Agency for Clinical Laboratory Sciences (NAACLS). The NAACLS Board of Directors will act on the recommendation for continued accreditation at its September meeting.

Computer Information Systems-Cybersecurity

CGTC's Cybersecurity program has submitted its initial program application checklist for CAE-C designation through the National Security Agency (NSA). CGTC is now in the Program Development phase of seeking a Center of Academic Excellence in Cyber Defense (CAE-CD) designation, which would position us to compete for grants such as the Department of Defense Cybersecurity Scholarship Program (DoD CySP), apply for the National Science Foundation's (NSF) Scholarship for Service program, and to improve our competitive standing for future United States Naval Community College (USNCC) training contracts. The NSA awards CAE-CD designations to regionally accredited academic institutions offering cybersecurity-related degrees that promote and help produce the nation's cyber workforce. As part of this process, CGTC has started a student Cybersecurity club, with over 30 students meeting on a regular basis.

Dental Hygiene

CGTC's Dental Hygiene graduates from both the Warner Robins and Macon campuses posted a 100% licensure pass rate for both the National Board (NBDHE – National Board Dental Hygiene Exam) and Regional Clinical Board (CRDTS – Central Regional Dental Testing Services).

Engineering

Two Engineering students landed full time engineering/maintenance jobs at Frito auto packaging facility currently operated by Gilmer Logistics.

Orthopedic Technology

Six of nine Orthopedic Technology graduates from the Class of 2022 have positions in the field starting Aug 1; the other 3 are currently interviewing for positions in the field.

Central Georgia Technical College FY 2022 YTD Analysis as of June 30, 2022

| | | Annual | Current Year | | Current Year | |
|-------|----------------------------------|------------|--------------|--|--------------|-------------|
| | | Budget | Revenue | Receivables | Expenditures | Net Amount |
| 01932 | State Appropriation | 24,818,514 | 24,818,514 | THE COLUMN TO STATE OF THE STAT | 21,139,702 | 3,678,812 |
| 01933 | State - Fatherhood Initiative | ,0_0,0 | ,==,== . | 6,840 | 6,840 | 0 |
| 01935 | Economic Development Grant | 107,000 | 106,241 | 1,653 | 107,894 | 0 |
| 01938 | Adult Ed State Funds | 1,025,500 | 1,025,500 | _, | 1,042,195 | (16,695) |
| 18000 | CMVOST - CDL Grant | 28,940 | 28,241 | 699 | 28,940 | 0 |
| 19100 | RSI - Student Success | 172,290 | 172,290 | | 172,290 | 0 |
| 22018 | Hope for Rural Central GA | 70,904 | 70,904 | | 70,904 | 0 |
| 2416W | Apprenticeship-AAI | 12,000 | 12,000 | | 12,000 | 0 |
| 2421B | Federal Work Study Funds | 68,185 | 68,185 | | 68,185 | 0 |
| 24999 | OSHA Susan Harwood Grant | 116,277 | 116,260 | 17 | 116,277 | 0 |
| 2621A | FY21 Adult Ed Federal Funds | 97,570 | 97,570 | | 97,570 | 0 |
| 2622A | Adult Ed Federal Funds | 1,398,550 | 1,398,550 | | 1,396,372 | 2,178 |
| 26425 | CARES Act Instituition Relief | 13,617,711 | 7,655,817 | 5,794 | 7,661,611 | 0 |
| 26436 | CARES Strengthening Inst. | 1,097,584 | 634,830 | , | 634,830 | 0 |
| 26991 | VBOC Grant | 414,087 | 413,475 | 612 | 414,087 | 0 |
| 28128 | DOE-Enhancing Capacity Plan | 393,918 | 393,587 | 331 | 393,918 | 0 |
| 2831C | PBI - Project CAFÉ Action for Eq | 268,180 | 268,180 | | 268,180 | 0 |
| 2920W | ASE-Appreticeship State Expan. | 3,600 | 3,600 | | 3,600 | 0 |
| 30143 | SNAP | 149,335 | 142,150 | | 142,150 | 0 |
| 3231B | FY22 Carl Perkins | 1,655,142 | 1,655,142 | 1,090 | 1,656,232 | 0 |
| 33421 | Ag Vets/NIFA - USDA Grant | 186,071 | 186,093 | | 186,071 | 22 |
| 35315 | CCampus Grant | 145,950 | 145,950 | | 145,940 | 10 |
| 3551A | FY22 WIOA Adult | 208,215 | 208,215 | 588 | 246,309 | (37,506) |
| 3551D | FY22 WIOA Dislocated Worker | 293,723 | 293,723 | | 256,217 | 37,506 |
| 3551Y | FY22 WIOA Youth | 244,581 | 244,581 | 19,336 | 263,917 | 0 |
| 38177 | USDOL Strengthening Comm. | 80,361 | 80,361 | | 80,361 | 0 |
| 3Y888 | COVID-19 Response/FEMA | 10,517 | 10,517 | | 10,517 | 0 |
| 48015 | TCSG Foundation - Truist | 54,068 | 54,068 | | 54,068 | 0 |
| 55002 | Live Work - Cosmotology | 19,000 | 11,088 | | 11,034 | 54 |
| 55004 | Live Work - Auto Tech | 18,000 | 13,357 | | 4,563 | 8,794 |
| 55011 | Live Work - Child Dev Ctr | 250,000 | 402,953 | | 401,244 | 1,709 |
| 55024 | Live Work - Dental Hygiene | 42,000 | 29,962 | | 27,536 | 2,426 |
| 55029 | Live Work - Diesel Mechanic | 2,197 | 1,740 | | 1,445 | 295 |
| 60001 | Tuition | 15,649,134 | 13,766,314 | | 20,880,979 | (7,114,665) |
| 60005 | GED Testing | 65,000 | 36,409 | | 172,333 | (135,924) |
| 60015 | Miscellaneous | 1,000,000 | 659,410 | | 359,002 | 300,408 |
| 60030 | Testing Center | 90,000 | 130,872 | | 130,872 | 0 |
| 60133 | Misc Income Registration Fees | 910,000 | 693,815 | | 286,364 | 407,451 |
| 60134 | Misc Income Application Fees | 70,000 | 25 | | | 25 |
| 60135 | Student Technology Fee | 1,575,000 | 1,179,315 | | 911,405 | 267,910 |
| 60136 | Misc Student Fees | 1,000,000 | 1,296,126 | | 442,753 | 853,373 |
| 60300 | Revenue Recovered | 2,465,137 | 2,465,137 | | | 2,465,137 |
| 61001 | Continuing Education | 250,000 | 269,356 | | 268,771 | 585 |
| 61002 | Workplace Literacy | 6,250 | 6,250 | | 6,250 | 0 |
| 61003 | Business & Industry General | 865,000 | 694,306 | | 573,120 | 121,186 |
| 61125 | DAU | 43,430 | 43,430 | | | 43,430 |

| Grand T | Total Total | 81,377,347 | 66,350,824 | 311,653 | 66,590,981 | 71,496 |
|----------------|------------------------------|------------|------------|---------|------------|-----------|
| 96222 | FY22 DHS/DFCS Training Grant | 124,421 | 159,851 | 208 | 160,059 | 0 |
| 95374 | FY2022 Equipment Refresh | 612,150 | 316,288 | | 316,288 | 0 |
| 95373 | FY2022 MRR Bond | 1,070,019 | 623,143 | 269,146 | 892,289 | 0 |
| 95367 | FY2021 MRR Bond | 5,701,932 | 707,926 | 1,290 | 709,216 | 0 |
| 95358 | FY2020 Equipment Refresh | 305,229 | 305,229 | | 305,229 | 0 |
| 94358 | DJJ Grant | 240,000 | 147,550 | | 147,550 | 0 |
| 91014 | FY22 Defense Community | 60,000 | 37,700 | | 37,700 | 0 |
| 90602 | FY22 DOL Fatherhood | 450 | 1,050 | | 1,050 | 0 |
| 90391 | Bright from Start PreK Funds | 226,753 | 244,853 | | 244,853 | 0 |
| 90360 | Child & Adult Care Food Prog | 35,000 | 48,111 | | 48,767 | (656) |
| 90140 | CJCC Law Enforcement Grant | 45,450 | 45,450 | | 45,450 | 0 |
| 90118 | STABLE 4ward - Warner Robins | 189,040 | 189,048 | | 189,048 | 0 |
| 90117 | STABLE 4ward - Macon | 129,792 | 129,792 | | 129,792 | 0 |
| 90115 | FY22 GA Dept of Corrections | 6,150 | 6,150 | | 6,150 | 0 |
| 62007 | Concession Sales | 105,000 | 60,902 | | 76,522 | (15,620) |
| 61337 | Jones County A/L | 20,000 | 20,000 | | 20,000 | 0 |
| 61335 | A/E Miscellaneous | 55,555 | | | 646,286 | (646,286) |
| 61295 | EOC Head Start | 60,000 | _,, | | 74,595 | (74,595) |
| 61272 | GDC Occupational Skills | 1,282,540 | 1,213,216 | 1,0 13 | 1,304,843 | (91,627) |
| 61161 | American Heart CTC | 40,000 | 35,077 | 4,049 | 39,126 | 0 |
| 61158 | CDL Testing | 8,500 | 11,500 | | 8,418 | 3,082 |
| 61143 | FAA | 40,000 | 25,135 | | 14,458 | 10,677 |
| 61127 | CLCP | 16,000 | 18,444 | | 18,444 | 0 |

| Net to Date | 71,496 | | |
|---|-----------|-----------|--|
| Prior Year Carry-over | 2,733,102 | | |
| Net Income, including Prior Yr Carry-over | _ | 2,804,598 | |
| | = | | |

Central Georgia Technical College YTD Analysis - FY2022 vs. FY 2021 June

| 19393 State Appropriation 21,779,410 0 0 0 0 0 0 0 0 0 | | | | FY2021 | | | FY2022 | | FY22 vs. FY21 |
|--|------------------|--|------------|--------------|-----------|------------|--------------|-----------|--------------------|
| State - Interhenced interlative 0 6,840 0 0 0 0 0 0 0 0 0 | | | Revenue | Expenditures | | Revenue | Expenditures | Net | Net Difference |
| 1993 | | | 21,779,410 | 21,779,410 | | | | | 3,678,812 |
| 1938 Adult Ed State Funds 913.500 0 1,025.500 1,042.195 16.9693 19.000 19.0 | | | 28 000 | 28 000 | | | | | 0 |
| 19100 RSI - Student Success 639,115 0 172,280 172,280 0 | | • | | | | | | | (16,695) |
| 2018 | 18000 | CMVOST - CDL Grant | 55,221 | 55,221 | 0 | 28,940 | 28,940 | 0 | 0 |
| 24210 | | | 639,115 | 639,115 | | | | | 0 |
| Pederal Work Study Frunds | | | 45 470 | 45.470 | | | | | 0 |
| OSHA Susan Harwood Grant 134,199 134,199 0 116,777 0 14,083,102 2,178 | | | | | | | | | 0 |
| 24224 2445 | | | | | | | | | 0 |
| 26496 Wolf Corant 381,243 377.055 4,188 414,087 0 | 2622A | Adult Ed Federal Funds | 1,346,255 | 1,346,255 | | 1,496,120 | 1,493,942 | | 2,178 |
| MISC Crant | | | , , | | | | | | 0 |
| 28128 281-Project CAFE Action for Eq. 20 | | | | | | | | | 0 (4,188) |
| 2831C PBI - Project CAFÉ Action for Eq. | | | | | | | | | (4,188) |
| 30.143 SNAP | | | | | | | | | 0 |
| 32388 Carl Perkins 1,682,771 1,682,771 0 1,656,232 1,656,232 0 3 3 3 3 3 3 3 3 3 | | | | | | 3,600 | 3,600 | | 0 |
| 33421 Ag Vers/NIFA - USDA Grant 116,977 0 186,093 186,071 22 33535 Campus Grant 140,018 140,01 | | · · | | | | | | | 0 |
| 35315 | | | | | | | | | 0 22 |
| 3551D WOOA Adult 315.532 315.532 0 208,803 246,309 (37.506) | | | | | | | | | 10 |
| 35517 WIOA Youth | | | | | | | | | (37,506) |
| SECIL Cuality Rated Grant 24,633 24,633 0 0 0 0 0 0 0 0 0 | 3551D | | 369,157 | | | 293,723 | 256,217 | | 37,506 |
| 38177 USDOL Strengthening Comm. | | | | | | 263,917 | 263,917 | | 0 |
| 37888 COUN-19 Response/FEMA | | | 24,633 | 24,633 | | 90.261 | 90.261 | | 0 |
| AB015 TCSG Foundation - Truist 20,250 20,250 0 34,068 54,068 0 55002 Live Work - Cosmotology 3,999 11,120 (7,121) 11,088 11,034 54 55004 Live Work - Child Dev Ctr 426,020 430,790 (4,770) 402,953 401,244 1,709 402,953 401,244 400,4 | | | | | | | | | 0 |
| Soon Live Work - Auto Tech Soon Add Ad | | The state of the s | 20,250 | 20,250 | | | | | 0 |
| 55011 Live Work - Child Dev Ctr 426,020 430,790 (4,770) 402,953 401,244 1,709 55024 Live Work - Diesel Mechanic 1,564 2,197 (633) 1,740 1,445 295 60001 Tuition 13,977,844 1,716,7727 (3,189,883) 13,766,314 20,890979 (7,114,665) (392 60015 Discovered 34,312 34,312 34,312 34,312 34,312 34,312 34,312 36,409 172,333 135,924) (136,600) 130,872 00 00 6013 Miscellaneous 1,285,306 12,705,01 58,007 659,410 359,002 300,408 24 6013 130,872 0 130,872 0 130,872 0 130,872 0 130,872 0 0 130,872 0 0 130,872 0 0 130,872 0 0 130,872 0 0 0 0 0 0 0 0 0 0 0 0 | 55002 | Live Work - Cosmotology | 3,999 | | (7,121) | 11,088 | 11,034 | 54 | 7,175 |
| S5029 Live Work - Dental Hygiene 29,357 32,341 (2,984) 29,962 27,536 2,426 5002 Live Work - Deisel Mechanic 1,564 2,197 (633) 1,740 1,445 295 (633) | | | | | | | | | 4,524 |
| Section Sect | | | | | | | • | | 6,479 5,410 |
| COOD Tuition 13,977,844 17,167,727 (3,189,883) 13,766,314 20,880,979 (7,114,665) (3,02) (13,000) (1 | | · - | | | | | | | 928 |
| COUST Miscellaneous 1,328,508 1,270,501 58,007 659,410 359,002 300,408 246,0030 Testing Center 102,853 102,853 102,853 0 130,872 130,872 0 0 0 0 0 0 0 0 0 | | | | | | | | | (3,924,782) |
| 60030 Testing Center 102,853 102,853 0 130,872 130,872 0 0 0 0 0 0 0 0 0 | 60005 | GED Testing | 34,312 | 34,312 | 0 | 36,409 | 172,333 | (135,924) | (135,924) |
| 60133 Misc income Registration Fees 815,396 248,510 566,886 693,815 226,636 407,451 60134 Misc income Application Fees 785 785 25 25 25 25 60136 Misc income Application Fees 1,399,098 573,621 825,287 1,179,315 911,405 267,910 (556)60136 Misc Student Technology Fee 1,399,098 573,621 825,287 1,179,315 911,405 267,910 (556)60136 Misc Student Fees 1,466,977 343,226 1,123,751 1,296,126 442,753 853,373 (276)6000 Revenue Recovered 0 | | | | | | | | | 242,401 |
| 60134 Misc Income Application Fees 785 785 25 25 60135 Student Technology Fee 1,398,908 573,621 825,287 1,179,315 911,405 267,910 (55 60136 Misc Student Fees 1,466,977 343,226 1,123,751 1,296,126 442,753 853,373 (27 60300 Revenue Recovered 0 | | = | | | | | | | 0 (159,435) |
| 60135 Student Technology Fee 1,398,908 573,621 825,287 1,179,315 911,405 267,910 (55 | | | | 248,510 | | | 280,304 | | (159,435) |
| 60300 Revenue Recovered 0 2,465,137 2,465,137 2,465,137 61001 Continuing Education 223,947 225,348 (1,401) 269,356 268,771 585 61002 Workplace Literacy 0 6,250 6,250 0 0 61003 Business & Industry General 548,903 538,920 9,983 694,306 573,120 121,186 11 61125 DAU 259,730 16,380 0 18,444 40 0 61127 CLCP 16,380 16,380 0 18,444 40 0 61143 FAA 27,379 14,026 13,353 25,135 14,458 10,677 (1 61161 American Heart CTC 25,438 16,525 8,913 39,126 39,126 0 (6 61272 GDC Occupational Skills 1,183,991 1,125,389 58,602 1,213,216 1,344,843 (91,627) (15 61272 GDC Head Start 30,875 | | * * | | 573,621 | | | 911,405 | | (557,377) |
| 61001 Continuing Education 223,947 225,348 (1,401) 269,356 268,771 585 61002 Workplace Literacy 0 6,250 6,250 0 61003 Business & Industry General 548,903 538,920 9,983 694,306 573,120 121,186 11 61125 DAU 259,730 259,730 43,430 43,430 (21 61127 CLCP 16,380 16,380 0 18,444 18,444 0 61143 FAA 27,379 14,026 13,353 25,135 14,458 10,677 (6 61161 American Heart CTC 25,438 16,525 8,913 39,126 0 0 (1272 GDC Occupational Skills 1,183,991 1,125,389 58,602 1,213,216 1,304,843 (91,627) (15 (15 (15 (15,629) (15 (15 (15 (15,629) (16 (17,995) (74,595) (74,595) (74,595) (74,595) (74,595) (74, | | Misc Student Fees | 1,466,977 | 343,226 | 1,123,751 | 1,296,126 | 442,753 | 853,373 | (270,378) |
| 61002 Workplace Literacy 0 6,250 6,250 0 61003 Business & Industry General 548,903 538,920 9,983 694,306 573,120 121,186 11 61125 DAU 259,730 259,730 43,430 43,430 (21 61127 CLCP 16,380 16,380 0 18,444 18,444 0 61143 FAA 27,379 14,026 13,353 25,135 14,458 10,677 (6 61158 CDL Testing 11,470 699 10,771 11,500 8,418 3,082 (6 61161 American Heart CTC 25,438 16,525 8,913 39,126 0 0 0 0 0 1,213,216 13,04,843 (91,627) (15 61295 EOC Head Start 30,875 30,875 0 74,595 (74,595) (7 61337 Jones County A/L 20,000 20,000 76,522 (15,620) (1 61337 Jones County A/L | | | | | | | | | 2,465,137 |
| 61003 Business & Industry General 548,903 538,920 9,983 694,306 573,120 121,186 11 61125 DAU 259,730 259,730 43,430 43,430 (21 61127 CLCP 16,380 16,380 0 18,444 18,444 0 61143 FAA 27,379 14,026 13,353 25,135 14,458 10,677 61158 CDL Testing 11,470 699 10,771 11,500 8,418 3,082 61161 American Heart CTC 25,438 16,525 8,913 39,126 39,126 0 (6 61272 GDC Occupational Skills 1,183,991 1,125,389 58,602 1,213,216 1,304,843 (91,627) (15 61295 EOC Head Start 30,875 30,875 0 642,286 (646,286) (46,286) (46,286) (46,286) (46,286) (46,286) (46,286) (46,286) (46,286) (46,286) (46,286) (46,286) (46,286) | | = | 223,947 | 225,348 | | | | | 1,986 0 |
| 61125 DAU 259,730 259,730 43,430 43,430 (21 61127 CLCP 16,380 16,380 0 18,444 18,444 0 6 61143 FAA 27,379 14,026 13,353 25,135 14,458 10,677 (16 61158 CDL Testing 11,470 699 10,771 11,500 8,418 3,082 (6 61161 American Heart CTC 25,438 16,525 8,913 39,126 39,126 0 (6 61272 GDC Occupational Skills 1,183,991 1,125,389 58,602 1,213,216 1,304,843 (91,627) (15 61355 A/E Miscellaneous - 688,656 (688,656) 646,286 (646,286) 4 (646,286) (646, | | | 548,903 | 538.920 | | | | | 111,203 |
| 61143 FAA 27,379 14,026 13,353 25,135 14,458 10,677 (15158 CDL Testing 11,470 699 10,771 11,500 8,418 3,082 (16161 American Heart CTC 25,438 16,525 8,913 39,126 39,126 0 (1527) (1527) 61272 GDC Occupational Skills 1,183,991 1,125,389 58,602 1,213,216 1,304,843 (91,627) (155) (155) 61272 600 0 0 74,595 (74,595) (74,595) (74,595) (74,595) (74,595) (74,595) (74,595) (74,595) (74,595) (76,502) (150) 0 0 0 00,000 0 <t< td=""><td></td><td></td><td></td><td></td><td></td><td></td><td>0.0,==0</td><td></td><td>(216,300)</td></t<> | | | | | | | 0.0,==0 | | (216,300) |
| 61158 CDL Testing 11,470 699 10,771 11,500 8,418 3,082 (61161 American Heart CTC 25,438 16,525 8,913 39,126 39,126 0 (61272 GDC Occupational Skills 1,183,991 1,125,389 58,602 1,213,216 1,304,843 (91,627) (15 61295 EOC Head Start 30,875 30,875 0 74,595 (74,595) (92,000) 0 12, | | CLCP | 16,380 | 16,380 | 0 | 18,444 | 18,444 | 0 | 0 |
| 61161 American Heart CTC 25,438 16,525 8,913 39,126 39,126 0 (6 (7 61272 GDC Occupational Skills 1,183,991 1,125,389 58,602 1,213,216 1,304,843 (91,627) (15 61295 EOC Head Start 30,875 30,875 0 74,595 (74,595) (7 (75,595) (7 (75,595) (7 (75,595) (7 (75,595) (7 (75,595) (7 (75,595) (7 (75,595) (7 (75,595) (7 (75,595) (7 (75,595) (7 (75,595) (7 (75,595) (7 (75,592) (7 (75,592) (7 (75,592) (7 (75,592) (7 (55,602) (8 60,6150 0 0 60,000 60,000 60,000 0 60,000 0 61,50 0 0 129,792 0 0 0 129,792 0 0 0 129,792 0 0 0 0 0 0 0 | | | | | | | | | (2,676) |
| 61272 GDC Occupational Skills 1,183,991 1,125,389 58,602 1,213,216 1,304,843 (91,627) (15 61295 EOC Head Start 30,875 30,875 0 74,595 (74,595) (7 61335 A/E Miscellaneous - 688,656 (688,656) - 646,286 (646,286) 4 61337 Jones County A/L 20,000 20,000 0 20,000 20,000 0 0 62007 Concession Sales 24,343 24,343 0 60,902 76,522 (15,620) (1 90115 Ga Dept of Corrections Testing 16,500 0 6,150 6,150 0 0 90118 STABLE 4ward - Macon 0 189,048 189,048 0 0 199,792 129,792 0 0 0 189,048 189,048 0 0 0 143,545 0 0 0 48,111 48,767 (656) 0 0 0 0 0 <td< td=""><td></td><td>_</td><td></td><td></td><td></td><td></td><td></td><td></td><td>(7,689) (8,913)</td></td<> | | _ | | | | | | | (7,689) (8,913) |
| 61295 EOC Head Start 30,875 30,875 0 74,595 (74,595) (74,595) (74,595) (74,595) (74,595) (74,595) (74,595) (74,595) (74,595) (74,595) (74,595) (646,286) 44,543 44,543 20,000 20,000 20,000 0 20,000 | | | | | | | | | (150,229) |
| 61337 Jones County A/L 20,000 20,000 0 20,000 20,000 0 62007 Concession Sales 24,343 24,343 0 60,902 76,522 (15,620) (1 90115 Ga Dept of Corrections Testing 16,500 16,500 0 6,150 6,150 0 90117 STABLE 4ward - Macorn 0 189,048 189,048 0 0 90140 CJCC Law Enforcement Grant - - 0 45,450 45,450 0 90360 Child & Adult Care Food Prog 34,121 34,121 0 48,111 48,767 (656) 90391 Bright from Start Prek Funds 271,944 271,944 0 244,853 244,853 0 90602 FY22 DOL Fatherhood 0 1,050 1,050 0 0 1,050 1,050 0 0 0 93588 DJI Grant 187,042 187,042 0 147,550 147,550 0 0 95348 FY2019 M | | · | | | | 1,223,223 | | | (74,595) |
| 62007 Concession Sales 24,343 24,343 0 60,902 76,522 (15,620) (190115 Ga Dept of Corrections Testing 16,500 16,500 0 6,150 6,150 0 0 129,792 129,792 0 0 129,792 0 0 129,792 0 0 129,792 0 0 129,792 0 0 0 129,792 0 0 129,792 0 0 129,792 0 0 0 129,792 0 0 0 129,792 0 0 0 129,792 0 0 0 129,792 0 0 0 0 0 129,792 0 0 0 0 0 0 45,450 0 0 0 0 0 0 0 0 0 45,450 0 0 0 0 0 0 0 0 0 0 0 0 0 0 0 0 0 | | A/E Miscellaneous | - | 688,656 | | | | | 42,370 |
| 90115 Ga Dept of Corrections Testing 16,500 16,500 0 6,150 0 90117 STABLE Award - Macon 0 129,792 129,792 0 90118 STABLE Award - Warner Robins 0 189,048 189,048 0 90140 CICC Law Enforcement Grant - - 0 45,450 45,450 0 90360 Child & Adult Care Food Prog 34,121 34,121 0 48,111 48,767 (656) 90391 Bright from Start PreK Funds 271,944 271,944 0 244,853 244,853 0 90602 FY22 DOL Fatherhood 0 1,050 1,050 0 91014 FY22 Defense Community 60,000 60,000 0 37,700 37,700 0 94358 DJJ Grant 187,042 187,042 0 147,550 147,550 0 95348 FY2019 MRR Bond 1,230,482 1,230,482 0 - - 0 95357 FY20 | | | | | | | | | 0 |
| 90117 STABLE 4ward - Macon 0 129,792 129,792 0 90118 STABLE 4ward - Warner Robins 0 189,048 189,048 0 90140 CICC Law Enforcement Grant - - 0 45,450 45,450 0 90391 Bright from Start PreK Funds 271,944 271,944 0 244,853 244,853 0 90602 FY22 DOL Fatherhood 0 1,050 1,050 0 91014 FY22 Defense Community 60,000 60,000 0 37,700 37,700 0 94358 DJJ Grant 187,042 187,042 0 147,550 147,550 0 95348 FY2019 MRR Bond 1,230,482 1,230,482 0 - - 0 95357 FY2020 MRR Bond 529,186 529,186 0 - - 0 95357 FY2021 MRR Bond 168,208 168,208 0 709,216 709,216 0 95373 FY2022 MRR Bond | | | | | | | | | (15,620) 0 |
| 90118 STABLE 4ward - Warner Robins 0 189,048 189,048 0 90140 CJCC Law Enforcement Grant - - 0 45,450 45,450 0 90360 Child & Adult Care Food Prog 34,121 34,121 0 48,111 48,767 (656) 90391 Bright from Start PreK Funds 271,944 271,944 0 244,853 244,853 0 90602 FY22 DOL Fatherhood 0 1,050 1,050 0 91014 FY22 Defense Community 60,000 60,000 0 37,700 37,700 0 94358 DJJ Grant 187,042 187,042 0 147,550 147,550 0 95348 FY2019 MRR Bond 1,230,482 1,230,482 0 - - 0 95357 FY2020 MRR Bond 529,186 529,186 0 - - 0 95358 FY2020 Equipment Refresh 350,706 350,706 0 305,229 305,229 0 | | | 10,500 | 10,500 | | | | | 0 |
| 90140 CJCC Law Enforcement Grant - - 0 45,450 45,450 0 90360 Child & Adult Care Food Prog 34,121 34,121 0 48,111 48,767 (656) 90391 Bright from Start PreK Funds 271,944 271,944 0 244,853 244,853 0 90602 FY22 DOL Fatherhood 0 1,050 1,050 0 91014 FY22 Defense Community 60,000 60,000 0 37,700 37,700 0 94358 DJJ Grant 187,042 187,042 0 147,550 147,550 0 95348 FY2019 MRR Bond 1,230,482 1,230,482 0 - - 0 95357 FY2020 MRR Bond 529,186 529,186 0 - - 0 95357 FY2021 MRR Bond 168,208 168,208 0 709,216 709,216 0 95373 FY2022 MRR Bond 168,208 168,208 0 709,216 709,21 | | | | | | | | | 0 |
| 90391 Bright from Start PreK Funds 271,944 271,944 0 244,853 244,853 0 90602 FY22 DOL Fatherhood 0 1,050 1,050 0 91014 FY22 Defense Community 60,000 60,000 0 37,700 37,700 0 94358 DJJ Grant 187,042 187,042 0 147,550 147,550 0 95348 FY2019 MRR Bond 1,230,482 1,230,482 0 - - 0 95357 FY2020 MRR Bond 529,186 529,186 0 - - 0 95358 FY2020 Equipment Refresh 350,706 350,706 0 305,229 305,229 0 95373 FY2021 MRR Bond 168,208 168,208 0 709,216 709,216 0 95374 FY2022 Equipment Refresh 0 892,289 892,289 0 | 90140 | CJCC Law Enforcement Grant | - | - | 0 | | 45,450 | 0 | 0 |
| 90602 FY22 DOL Fatherhood 0 1,050 1,050 0 91014 FY22 Defense Community 60,000 60,000 0 37,700 37,700 0 94358 DJI Grant 187,042 187,042 0 147,550 147,550 0 95348 FY2019 MRR Bond 1,230,482 1,230,482 0 - - 0 95357 FY2020 MRR Bond 529,186 529,186 0 - - 0 95358 FY2020 Equipment Refresh 350,706 350,706 0 305,229 0 95367 FY2021 MRR Bond 168,208 168,208 0 709,216 709,216 0 95373 FY2022 MRR Bond 0 892,289 892,289 0 95374 FY2022 Equipment Refresh 0 316,288 316,288 0 | | = | | | | | | | (656) |
| 91014 FY22 Defense Community 60,000 60,000 0 37,700 37,700 0 94358 DJJ Grant 187,042 187,042 0 147,550 147,550 0 95348 FY2019 MRR Bond 1,230,482 1,230,482 0 - - 0 95357 FY2020 MRR Bond 529,186 529,186 0 - - 0 95358 FY2020 Equipment Refresh 350,706 350,706 0 305,229 305,229 0 95367 FY2021 MRR Bond 168,208 168,208 0 709,216 709,216 0 95373 FY2022 Equipment Refresh 0 892,289 892,289 0 95374 FY2022 Equipment Refresh 0 316,288 316,288 0 | | 9 | 271,944 | 271,944 | | | | | 0 |
| 94358 DJJ Grant 187,042 187,042 0 147,550 147,550 0 95348 FY2019 MRR Bond 1,230,482 1,230,482 0 - - 0 95357 FY2020 MRR Bond 529,186 529,186 0 - - 0 95358 FY2020 Equipment Refresh 350,706 350,706 0 305,229 305,229 0 95367 FY2021 MRR Bond 168,208 168,208 0 709,216 709,216 0 95373 FY2022 MRR Bond 0 892,289 892,289 0 95374 FY2022 Equipment Refresh 0 316,288 316,288 0 | | | 60 000 | 60 000 | | | | | 0 |
| 95348 FY2019 MRR Bond 1,230,482 1,230,482 0 - - 0 95357 FY2020 MRR Bond 529,186 529,186 0 - - 0 95358 FY2020 Equipment Refresh 350,706 350,706 0 305,229 305,229 0 95367 FY2021 MRR Bond 168,208 168,208 0 709,216 709,216 0 95373 FY2022 MRR Bond 0 892,289 892,289 0 95374 FY2022 Equipment Refresh 0 316,288 316,288 0 | | · · | | | | | | | 0 |
| 95358 FY2020 Equipment Refresh 350,706 350,706 0 305,229 305,229 0 95367 FY2021 MRR Bond 168,208 168,208 0 709,216 709,216 0 95373 FY2022 MRR Bond 0 892,289 892,289 0 95374 FY2022 Equipment Refresh 0 316,288 316,288 0 | | | | | | - | - | | 0 |
| 95367 FY2021 MRR Bond 168,208 168,208 0 709,216 709,216 0 95373 FY2022 MRR Bond 0 892,289 892,289 0 95374 FY2022 Equipment Refresh 0 316,288 316,288 0 | | | | | | | | | 0 |
| 95373 FY2022 MRR Bond 0 892,289 892,289 0 95374 FY2022 Equipment Refresh 0 316,288 316,288 0 | | | , | | | | | | 0 |
| 95374 FY2022 Equipment Refresh 0 316,288 316,288 0 | | | 168,208 | 168,208 | | | | | 0 |
| | | | | | | | • | | 0 |
| | | | 120,342 | 120,342 | | | | | 0 |
| Grand Total 57,066,575 58,017,497 (950,922) 66,662,477 66,590,981 71,496 1,02 | Grand Tot | al | 57,066,575 | 58,017,497 | (950,922) | 66,662,477 | 66,590,981 | 71,496 | 1,022,418 |

| Net to Date | (950,922) | | 71,496 | | |
|-------------------------------------|-----------|-----------|-----------|-----------|--------|
| Prior Year Carry-over | 3,684,024 | | 2,733,102 | | |
| Net Income, including PY Carry-over | _ | 2,733,102 | _ | 2,804,598 | 71,496 |
| | | <u> </u> | | | |

Central Georgia Technical College FY 2023 YTD Analysis as of July 31, 2022

| | | Annual | Current Year | | Current Year | |
|-------|----------------------------------|-------------|--------------|-------------|---------------------|------------|
| | | Budget | Revenue | Receivables | Expenditures | Net Amount |
| 01932 | State Appropriation | 27,339,308 | 2,149,509 | | 1,835,491 | 314,018 |
| 01933 | State - Fatherhood Initiative | ,,,,,,,,,,, | , -, | | ,, | 0 |
| 01935 | Economic Development Grant | | | | | 0 |
| 01938 | Adult Ed State Funds | 979,979 | | 81,665 | 92,401 | (10,736) |
| 18000 | CMVOST - CDL Grant | ŕ | | , | • | 0 |
| 19100 | RSI - Student Success | | | | | 0 |
| 22018 | Hope for Rural Central GA | | | 12,259 | 12,259 | 0 |
| 2416W | Apprenticeship-AAI | | | , | • | 0 |
| 2421C | Federal Work Study Funds | 295,658 | 1,407 | 1,407 | 2,814 | 0 |
| 24999 | OSHA Susan Harwood Grant | 116,277 | 7,426 | 1,400 | 8,826 | 0 |
| 2623A | Adult Ed Federal Funds | 1,448,550 | , | 83,118 | 83,118 | 0 |
| 26425 | CARES Act Instituition Relief | 9,237,544 | | , | • | 0 |
| 26436 | CARES Strengthening Inst. | 921,754 | | | | 0 |
| 26991 | VBOC Grant | 515,421 | | 30,551 | 30,551 | 0 |
| 28012 | PBI Formula Grant | 425,463 | | 12,103 | 12,103 | 0 |
| 28128 | DOE-Enhancing Capacity Plan | 393,918 | 14,111 | 28,058 | 42,169 | 0 |
| 2831C | PBI - Project CAFÉ Action for Eq | 268,180 | 26,919 | 14,014 | 40,933 | 0 |
| 2920W | ASE-Appreticeship State Expan. | 3,600 | | | | 0 |
| 30143 | SNAP | 149,335 | | | | 0 |
| 3232B | FY23 Carl Perkins | 1,625,612 | | 211,037 | 211,037 | 0 |
| 33421 | Ag Vets/NIFA - USDA Grant | 186,071 | | 7,354 | 7,354 | 0 |
| 35315 | CCampus Grant | 145,950 | 3,263 | 2,142 | 5,405 | 0 |
| 3552A | FY23 WIOA Adult | 207,241 | | 25,697 | 25,697 | 0 |
| 3552D | FY23 WIOA Dislocated Worker | 294,429 | | 7,549 | 7,549 | 0 |
| 3552Y | FY23 WIOA Youth | 162,736 | | 17,739 | 17,739 | 0 |
| 38177 | USDOL Strengthening Comm. | 80,361 | | | | 0 |
| 48015 | TCSG Foundation - Truist | 54,068 | | | | 0 |
| 55002 | Live Work - Cosmotology | 19,000 | 276 | | 10,247 | (9,971) |
| 55004 | Live Work - Auto Tech | 18,000 | 479 | | | 479 |
| 55011 | Live Work - Child Dev Ctr | 250,000 | 23,042 | | 38,532 | (15,490) |
| 55024 | Live Work - Dental Hygiene | 42,000 | 2,275 | | 4,243 | (1,968) |
| 55029 | Live Work - Diesel Mechanic | 2,197 | | | | 0 |
| 60001 | Tuition | 15,649,134 | 1,061,582 | | 1,733,700 | (672,118) |
| 60005 | GED Testing | 65,000 | 690 | | 13,958 | (13,268) |
| 60015 | Miscellaneous | 1,000,000 | 26,257 | | 16,018 | 10,239 |
| 60030 | Testing Center | 90,000 | 8,229 | | | 8,229 |
| 60133 | Misc Income Registration Fees | 910,000 | 76,278 | | 25,727 | 50,551 |
| 60134 | Misc Income Application Fees | 70,000 | | | | 0 |
| 60135 | Student Technology Fee | 1,575,000 | 139,303 | | 94,942 | 44,361 |
| 60136 | Misc Student Fees | 1,000,000 | 149,284 | | 27,083 | 122,201 |
| 61001 | Continuing Education | 250,000 | 11,480 | | 22,567 | (11,087) |
| 61002 | Workplace Literacy | 6,250 | 280,000 | | | 280,000 |
| 61003 | Business & Industry General | 865,000 | 40,238 | | 51,407 | (11,169) |
| 61127 | CLCP | 16,000 | 1,552 | | 1,552 | 0 |
| 61143 | FAA | 40,000 | | | | 0 |
| 61158 | CDL Testing | 8,500 | 1,700 | | | 1,700 |

| Grand T | otal | 74,914,357 | 4,052,466 | 1,703,820 | 5,841,368 | (85,082) |
|----------------|------------------------------|------------|-----------|-----------|-----------|-----------|
| 96223 | FY23 DHS/DFCS Training Grant | 124,421 | | 6,500 | 6,500 | 0 |
| 95374 | FY2022 Equipment Refresh | 295,862 | | 285,803 | 285,803 | 0 |
| 95373 | FY2022 MRR Bond | 446,876 | | 383,138 | 383,138 | 0 |
| 95367 | FY2021 MRR Bond | 4,919,487 | | 422,751 | 422,751 | 0 |
| 94358 | DJJ Grant | 240,000 | | | | 0 |
| 91014 | FY23 Defense Community | 60,000 | | | | 0 |
| 90602 | FY23 DOL Fatherhood | 450 | | | | 0 |
| 90391 | Bright from Start PreK Funds | 226,753 | | 25,089 | 25,089 | 0 |
| 90360 | Child & Adult Care Food Prog | 35,000 | 1,872 | 12,933 | 14,805 | 0 |
| 90140 | CJCC Law Enforcement Grant | 45,450 | | | | 0 |
| 90118 | STABLE 4ward - Warner Robins | 189,040 | | 19,772 | 19,772 | 0 |
| 90117 | STABLE 4ward - Macon | 129,792 | | 11,741 | 11,741 | 0 |
| 90116 | FY23 GA Dept of Corrections | 6,150 | 1,050 | | | 1,050 |
| 62007 | Concession Sales | 65,000 | 3,152 | | | 3,152 |
| 61337 | Jones County A/L | 20,000 | 20,000 | | | 20,000 |
| 61335 | A/E Miscellaneous | | | | 63,766 | (63,766) |
| 61295 | EOC Head Start | 60,000 | | | 6,378 | (6,378) |
| 61272 | GDC Occupational Skills | 1,282,540 | | | 123,913 | (123,913) |
| 61161 | American Heart CTC | 40,000 | 1,092 | | 2,290 | (1,198) |

| Net to Date | (85,082) | | |
|---|-----------|-----------|--|
| Prior Year Carry-over | 2,804,598 | | |
| Net Income, including Prior Yr Carry-over | _ | 2,719,516 | |
| | = | | |

Central Georgia Technical College YTD Analysis - FY2023 vs. FY 2022 April

| | | | FY2022 | | | FY2023 | | FY23 vs. FY22 |
|----------------|--|------------------|---------------------|-------------------------|------------------|---------------------|-----------------------|----------------------|
| | | Revenue | Expenditures | Net | Revenue | Expenditures | Net | Net Difference |
| 01932 | State Appropriation | 1,791,777 | 1,461,369 | 330,408 | 2,149,509 | 1,835,491 | 314,018 | (16,390) |
| 01933 | State - Fatherhood Initiative | | | 0 | | | 0 | 0 |
| 01935 | Economic Development Grant | - | 0 | 0 | 04.665 | 02.404 | 0 | 0 |
| 01938 18000 | Adult Ed State Funds CMVOST - CDL Grant | 76,125 53 | 59,080 53 | 17,045 0 | 81,665 | 92,401 | (10,736) | (27,781) 0 |
| 19100 | RSI - Student Success | 48,441 | 48,441 | 0 | | | 0 | 0 |
| 22018 | Hope for Rural Central GA | 40,441 | 40,441 | 0 | 12,259 | 12,259 | 0 | 0 |
| 2416W | Apprenticeship-AAI | | | 0 | , | , | 0 | 0 |
| 2421A | Federal Work Study Funds | 8,886 | 8,886 | 0 | 2,814 | 2,814 | 0 | 0 |
| 24999 | OSHA Susan Harwood Grant | 8,965 | 8,965 | 0 | 8,826 | 8,826 | 0 | 0 |
| 2622A | Adult Ed Federal Funds | 66,599 | 66,599 | 0 | 83,118 | 83,118 | 0 | 0 |
| 26425 | CARES Act Instituition Relief | | | 0 | | | 0 | 0 |
| 26436 26991 | CARES Strengthening Inst. VBOC Grant | 29,326 | 29,326 | 0 | 30,551 | 30,551 | 0 | 0 |
| 28012 | PBI Formula Grant | 25,320 | 29,320 | 0 | 12,103 | 12,103 | 0 | 0 |
| 28128 | DOE-Enhancing Capacity Plan | 19,033 | 19,033 | 0 | 42,169 | 42,169 | 0 | 0 |
| 2831C | PBI - Project CAFÉ Action for Eq. | | ,,,,,, | 0 | 40,933 | 40,933 | 0 | 0 |
| 2920W | ASE-Appreticeship State Expan. | | | 0 | | | 0 | 0 |
| 30143 | SNAP | 8,651 | 8,651 | 0 | | | 0 | 0 |
| 3232B | Carl Perkins | 77,070 | 77,070 | 0 | 211,037 | 211,037 | 0 | 0 |
| 33421 | Ag Vets/NIFA - USDA Grant | 14,983 | 14,983 | 0 | 7,354 | 7,354 | 0 | 0 |
| 35315 | CCampus Grant | 5,743 | 5,743 | 0 | 5,405 | 5,405 | 0 | 0 |
| 3551A 3551D | WIOA Adult WIOA Dislocated Worker | 19,246 | 19,246 | 0 | 25,697 | 25,697 | 0 | 0 |
| 3551V | WIOA Youth | 13,119 18,600 | 13,119 18,600 | 0 | 7,549 17,739 | 7,549 17,739 | 0 | 0 |
| 36201 | ECLC Quality Rated Grant | 18,000 | 10,000 | 0 | 17,733 | 17,733 | 0 | 0 |
| 38177 | USDOL Strengthening Comm. | | | ő | | | 0 | 0 |
| 48015 | TCSG Foundation - Truist | | | 0 | | | 0 | 0 |
| 55002 | Live Work - Cosmotology | 1,284 | 3,854 | (2,570) | 276 | 10,247 | (9,971) | (7,401) |
| 55004 | Live Work - Auto Tech | 1,260 | | 1,260 | 479 | | 479 | (781) |
| 55011 | Live Work - Child Dev Ctr | 13,458 | 44,259 | (30,801) | 23,042 | 38,532 | (15,490) | 15,311 |
| 55024 | Live Work - Dental Hygiene | 1,222 | 1,169 | 53 | 2,275 | 4,243 | (1,968) | (2,021) |
| 55029 | Live Work - Diesel Mechanic | 407.440 | 4 0 4 4 0 7 5 | 0 | 4 064 500 | 4 700 700 | 0 | 0 |
| 60001 60005 | Tuition GED Testing | 107,448 155 | 1,841,875 13,277 | (1,734,427) (13,122) | 1,061,582 690 | 1,733,700 13,958 | (672,118) (13,268) | 1,062,309 (146) |
| 60015 | Miscellaneous | 16,676 | 318 | 16,358 | 26,257 | 16,018 | 10,239 | (6,119) |
| 60030 | Testing Center | 10,602 | 510 | 10,602 | 8,229 | 10,010 | 8,229 | (2,373) |
| 60133 | Misc Income Registration Fees | 10,508 | 21,464 | (10,956) | 76,278 | 25,727 | 50,551 | 61,507 |
| 60134 | Misc Income Application Fees | 25 | | 25 | | | 0 | (25) |
| 60135 | Student Technology Fee | 21,177 | 94,164 | (72,987) | 139,303 | 94,942 | 44,361 | 117,348 |
| 60136 | Misc Student Fees | 26,197 | 21,310 | 4,887 | 149,284 | 27,083 | 122,201 | 117,314 |
| 61001 | Continuing Education | 13,376 | 20,494 | (7,118) | 11,480 | 22,567 | (11,087) | (3,969) |
| 61002 | Workplace Literacy | 50.054 | 44.600 | 0 | 280,000 | F4 407 | 280,000 | 280,000 |
| 61003 61125 | Business & Industry General DAU | 68,064 14,477 | 44,608 | 23,456 14,477 | 40,238 | 51,407 | (11,169) | (34,625) (14,477) |
| 61127 | CLCP | 1,552 | 1,552 | 0 | 1,552 | 1,552 | 0 | (14,477) |
| 61143 | FAA | 2,552 | 2,552 | ő | 1,552 | 1,552 | 0 | 0 |
| 61158 | CDL Testing | 1,200 | | 1,200 | 1,700 | | 1,700 | 500 |
| 61161 | American Heart CTC | 1,586 | 5,360 | (3,774) | 1,092 | 2,290 | (1,198) | 2,576 |
| 61272 | GDC Occupational Skills | 103,779 | 103,779 | 0 | | 123,913 | (123,913) | (123,913) |
| 61295 | EOC Head Start | 5,742 | 5,742 | 0 | | 6,378 | (6,378) | (6,378) |
| 61335 | A/E Miscellaneous | - | 47,645 | (47,645) | | 63,766 | (63,766) | (16,121) |
| 61337 | Jones County A/L | 4.400 | 4 222 | (125) | 20,000 | | 20,000 | 20,000 |
| 62007 | Concession Sales | 1,103 4,550 | 1,238 | (135) 4,550 | 3,152 | | 3,152 1,050 | 3,287 (3,500) |
| 90116 90117 | Ga Dept of Corrections Testing STABLE 4ward - Macon | 4,330 | | 4,550 | 1,050 11,741 | 11,741 | 0 | (3,300) |
| 90118 | STABLE 4ward - Warner Robins | | | 0 | 19,772 | 19,772 | 0 | 0 |
| 90140 | CJCC Law Enforcement Grant | - | - | 0 | | | 0 | 0 |
| 90360 | Child & Adult Care Food Prog | | 17,005 | (17,005) | 14,805 | 14,805 | 0 | 17,005 |
| 90391 | Bright from Start PreK Funds | | 10,188 | (10,188) | 25,089 | 25,089 | 0 | 10,188 |
| 90602 | FY22 DOL Fatherhood | | | 0 | | | 0 | 0 |
| 91014 | FY22 Defense Community | | | 0 | | | 0 | 0 |
| 94358 | DJJ Grant | | | 0 | | | 0 | 0 |
| 95348 | FY2019 MRR Bond | 2,750 | | 2,750 | - | - | 0 | (2,750) |
| 95357 95358 | FY2020 MRR Bond FY2020 Equipment Refresh | 44,094 | 17 /22 | 44,094 | - | - | 0 | (44,094) |
| 95358 | FY2021 MRR Bond | 20,259 15,332 | 17,432 1,711 | 2,827 13,621 | 422,751 | 422,751 | 0 | (2,827) (13,621) |
| 95373 | FY2022 MRR Bond | 15,552 | -,/ | 0 | 383,138 | 383,138 | 0 | (13,021) |
| 95374 | FY2022 Equipment Refresh | | | 0 | 285,803 | 285,803 | 0 | 0 |
| 96220 | DHS/DFCS Training Grant | 5,578 | 5,578 | 0 | 6,500 | 6,500 | 0 | 0 |
| Grand To | tal | 2,720,071 | 4,183,186 | (1,463,115) | 5,756,286 | 5,841,368 | (85,082) | 1,378,033 |
| | | | | _ | | | | 1 |
| | | | | | | | 1 | |

(85,082) 2,804,598

2,719,516

(1,463,115) 2,733,102

1,269,987

Net to Date Prior Year Carry-over

Net Income, including PY Carry-over



Adult Education Update CGTC Board of Directors Meeting

Report Date: August 1, 2022

Meeting Date: August 10, 2022

Prepared By: Ms. Brenda Brown, Vice President for Adult Education

National Reporting System (NRS) Statistics - Students acquiring 12 or more attendance hours (NRS Statistics are unduplicated)

| | Total Number | Enrollment Goal | Total Attendance | Number of MSGs | Percentage | Enrollment | HSE |
|-------|--------------|------------------------|------------------|----------------|------------------|------------|-----------|
| | of PoPs | | Hours | | Completing Level | Difference | Graduates |
| FY20* | 1,630 | Waived due to COVID-19 | 151,692 | 759 | 45% | -27% | 464 |
| FY21 | 1,396 | 1,345 | 103,934 | 425 | 38% | -14% | 314 |
| FY22 | 1,586 | 2,250 | 124,657 | 764 | 47% | +14% | 431 |

^{*}FY20 enrollment goal is based on PoPs, not NRS enrollment in which FY22 and FY21 enrollment is measured.

<u>WIOA Local – Gains and Attendance by EFL</u> – *WIOA local totals of the number of students enrolled, total attendance hours, MSG and percentages by entering educational functioning level.*

| Entering Educational Functioning Level (EFL) | Total Number Enrolled | Total Attendance Hours for all Participants | Total Number of Measurable Skill Gains | Percentage of Enrolled Participants with Measurable Skill Gains |
|--|-----------------------------|--|--|---|
| ABE1 Beginning Literacy | 113 | 11,113.25 | 47 | 41% |
| ABE2 Beginning Basic Education | 643 | 50,031.25 | 249 | 38% |
| ABE3 Intermediate Low | 450 | 33,912.25 | 210 | 46% |
| ABE4 Intermediate High | 138 | 5,608.25 | 87 | 64% |
| ASE1 Low | 15 | 436.50 | 13 | 87% |
| ASE2 High | 6 | 246.25 | 6 | 86% |
| ESL1 Beginning Literacy | 43 | 3,614.25 | 31 | 73% |
| ESL2 Low Beginning | 52 | 5,975.50 | 35 | 67% |
| ESL3 High Beginning | 40 | 4,336 | 28 | 68% |
| ESL4 Intermediate Low | 34 | 4,239.50 | 23 | 68% |
| ESL5 Intermediate High | 39 | 3,893.50 | 26 | 63% |
| ESL 6 Advanced | 13 | 1,250.50 | 9 | 64% |
| TOTAL | 1,586 | 124,657 | 764 | 47% |

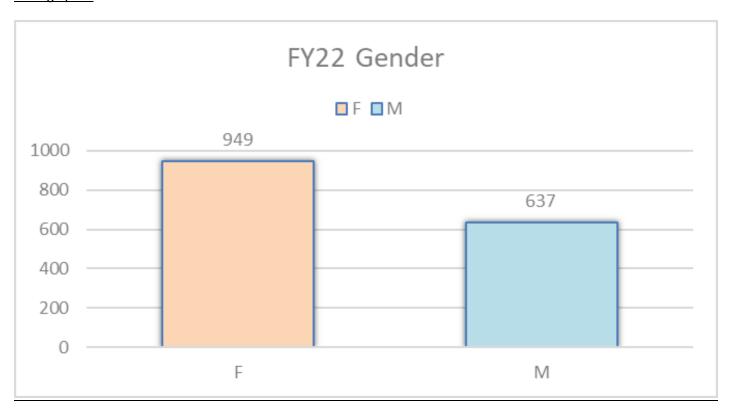
<u>Workforce Training Statistics</u> — The following programs are offered to all students and students apply to participate in the training based upon their personal career goals.

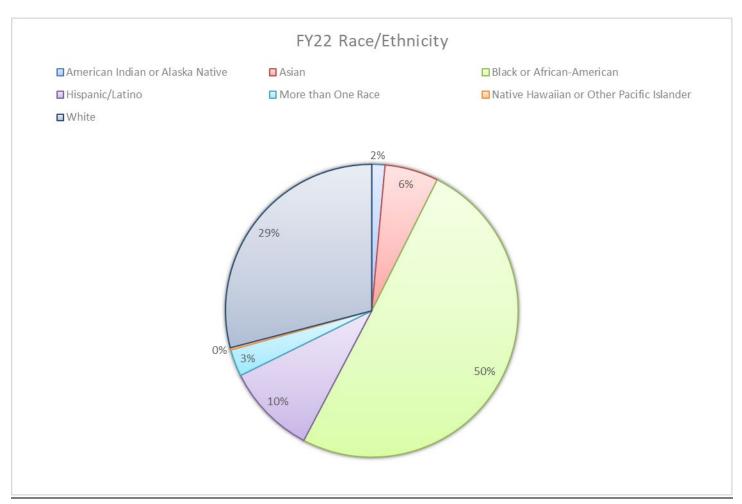
- Accelerating Opportunity Program
 - o 14 students enrolled
- CGTC Academy: Career Plus High School Equivalency Pathway
 - o 33 students enrolled
 - o 7 Graduates
- Integrated Education & Training (IET)
 - o Students Served
 - 158 Hospitality/ Tourism Students
 - 34 Forklifting Fundamentals Students
 - 45 Warehouse & Distribution Fundamentals Students
 - o Total Credentials Earned
 - 164 Hospitality/ Tourism
 - 26 Forklifting Fundamentals
 - 69 Warehouse & Distribution Fundamentals

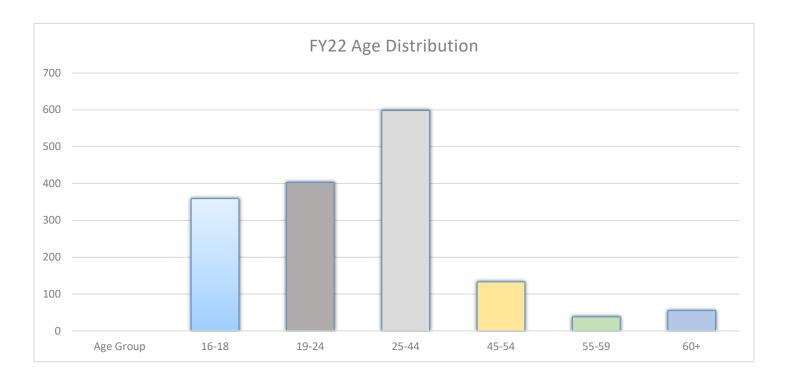
Youth Success Academy

- o 105 PY21 Active Enrollees
- o 13 Work Experience Participants
- o 2 Virtual Work Experience Participants
- o 4 CGTC Academy Students
- o 9 HSE Credentials Earned

Demographics







FY2023 Areas of Focus

- Increase CGTC Academy: CPH Pathway enrollment and retention
- Establish Workforce Literacy programs and more virtual trainings for employers
- Strengthen Adult Education student engagement

| FY23 Targets | | | | | | |
|--|------|-----|-----|--|--|--|
| MSG% NRS Enrollment HSE Attainment IET Credential Attainment | | | | | | |
| 48.0% | 1850 | 250 | 100 | | | |

AED Updates:

| • | July 6-8 Adult E | Education Professional Development Training-Mockingbird Education |
|---|------------------|---|
| • | July 11 | First day of Adult Education FY23 Summer Semester |
| • | July 13-15 | GED Testing Service Annual Conference, Atlanta |
| • | July 19 | Hawkinsville Back to School Bash, CGTC Pulaski County Campus |
| • | July 22 | Houston County Back to School Bash, CB Watson and Perry High School |
| • | July 24 | First Baptist Church Garmon St, Back to School Collaboration, Warner Robins |
| • | July 29 | Bibb County Back to School Bash |
| • | July 29-30 | Galleria Mall Recruitment, Centerville |
| • | July 30 | Dooly County Back to School Bash |
| • | July 30 | Peach County Back to School Bash |
| • | July 30 | Heel the Hood Back to School Bash, New Hope Baptist Church, Macon |
| • | July 31 | Back to School Giveaway, Deloris Toliver Park, Warner Robins |
| • | August 10 | CGTC Board Meeting, Macon |



Economic Development Update CGTC Board of Directors Meeting

Report Date: July 29, 2022

Meeting Date: August 10, 2022

Prepared By: Ms. Andrea Griner, Vice President for Economic Development

Customized Business and Industry Training:

| Business or Organization | Training Delivered | Number Trained | Length of Course | Training Dates |
|---------------------------|----------------------------|-------------------|------------------|-------------------|
| Armstrong World | Forklift Training | 9 | 8 hrs. | 5/3 – 5/4 |
| Industries | OSHA 10 General Industry | 9 | 10 hrs. | 5/3 – 5/4 |
| Graphic Packaging – Perry | Forklift Training | 6 | 8hrs. | 5/4 |
| | First Aid, Bloodborne | 2 | 8hrs. | 6/2 |
| | Pathogens, and CPR | | | |
| | Forklift Training | 6 | 8 hrs. | 6/8 |
| | First Aid, Bloodborne | 7 | 8 hrs. | 6/9 |
| | Pathogens, and CPR | | | |
| | Boom & Scissor Lift Safety | 6 | 8 hrs. | 6/10 |
| | Boom & Scissor Lift Safety | 7 | 8 hrs. | 6/14 |
| | Forklift Training | 6 | 8 hrs. | 7/13 |
| | Forklift Training | 10 | 8 hrs. | 7/27 |
| WR-ALC | General Maintenance | 9 | 24 hrs. | 5/6 – 5/10 |
| | Procedures | | | |
| | Production Environment | 13 | 40 hrs. | 5/12 – 5/18 |
| | Readiness | | | |
| | Production Environment | 39 | 40 hrs. | 5/26 – 6/2 |
| | Readiness | | | |
| | General Maintenance | 16 | 24 hrs. | 6/6 – 6/8 |
| | Procedures | | | |
| | Production Environment | 61 | 40 hrs. | 6/9 – 6/15 |
| | Readiness | | | |
| | General Maintenance | 11 | 24 hrs. | 6/17 – 6/22 |
| | Procedures | | | |
| | Production Environment | 47 | 40 hrs. | 6/24 -6/30 |
| | Readiness | | | |
| | General Maintenance | 19 | 24 hrs. | 7/5 – 7/7 |
| | Procedures | | | |
| | Production Environment | 45 | 40 hrs. | 7/8 – 7/14 |
| | Readiness | | | |

| | General Maintenance | 17 | 24 hrs. | 7/18 – 7/20 |
|---------------------------|----------------------------|----|---------|-------------|
| | Procedures | | 40.1 | 7/24 7/27 |
| | Production Environment | 57 | 40 hrs. | 7/21 – 7/27 |
| | Readiness | 4= | 241 | 7/22 2/2 |
| | General Maintenance | 15 | 24 hrs. | 7/29 – 8/2 |
| | Procedures | 4= | 101 | 5 /10 5 /0C |
| Hollingsworth & Vose | OSHA 10 General Industry | 15 | 10 hrs. | 5/10 – 5/26 |
| | OSHA 30 General Industry | 15 | 30 hrs. | 7/28 – 10/1 |
| Atrium Health Navicent | Forklift Training | 3 | 8 hrs. | 5/10 |
| | Forklift Training | 2 | 4 hrs. | 5/20 |
| | (Recertification) | | | |
| Central Georgia Technical | Heartsaver Instructor | 2 | 16 hrs. | 5/12-13 |
| College | Basic Excel | 1 | 6 hrs. | 5/24 & 26 |
| | First Aid CPR AED | 9 | 8 hrs. | 6/3 |
| | Heartcode BLS | 1 | 1 hr. | 6/29 |
| Pratt & Whitney | FAA A&P Preparation Course | 3 | 50 hrs. | 5/14 – 5/20 |
| | (Powerplant Only) | | | |
| | FAA A&P Preparation Course | 2 | 70 hrs. | 5/14 – 5/20 |
| Segue Technologies | Certified Ethical Hacker | 1 | 72 hrs. | 5/17 – 5/27 |
| | Bootcamp | | | |
| City of Warner Robins | Certified Ethical Hacker | 1 | 72 hrs. | 5/17 -5/27 |
| | Bootcamp | | | |
| Middle Georgia | Interpersonal Skills | 1 | 6 hrs. | 5/19 |
| Consortium, Inc | | | | |
| Fleenor Paper Company | Basic Excel | 2 | 6 hrs. | 5/24 & 26 |
| Kumho Tire Georgia | Basic Excel | 2 | 6 hrs. | 5/24 & 26 |
| Goodwill | Forklift Training | 9 | 8 hrs. | 5/27 |
| Blue Bird | Forklift Train the Trainer | 1 | 8 hrs. | 6/7 – 6/8 |
| Food Service Products | ServSafe | 33 | 4 hrs. | 6/8 |
| Peach County Board of | Leadership and Influence | 27 | 8 hrs. | 6/9 & 7/8 |
| Commissioners | • | | | |
| Barnett Home Décor | Peer to Leader | 3 | 6 hrs. | 6/23 |
| Johns Manville | Peer to Leader | 3 | 6 hrs. | 6/23 |
| RAFB USAF AFMC 78th | Heartsaver Instructor | 2 | 16 hrs. | 6/22 – 6/23 |
| RAFB Childcare | Heartsaver Instructor | 2 | 16 hrs. | 6/22 – 6/23 |
| Development Center | | | | |
| Triple Point Engineering | MSHA Annual Refresher | 4 | 8 hrs. | 6/29 |
| Overhead Door Company | MSHA Annual Refresher | 2 | 8 hrs. | 6/29 |
| Timken Company | MSHA Annual Refresher | 1 | 8 hrs. | 6/29 |
| Centerline Services, LLC. | Forklift and Tug Train the | 1 | 8 hrs. | 7/11 -7/13 |
| | Trainer | | | , ., ., |
| 1 | 1 | | 1 | 1 |

Continuing Education Courses Delivered:

| Training Delivered | Number Trained | Length of Course | Training Dates |
|--------------------|----------------|------------------|----------------|
| СТМ | 41 | Various | 4/1-6/30 |
| Driver's Education | 20 | 36 hrs. | 5/1 – 5/31 |

| Driver Training – Drive Only | 8 | 6 hrs. | 5/1 – 5/31 |
|--------------------------------------|----|---------|-------------|
| Ed2Go Online Training | 3 | Various | 5/1 – 5/31 |
| Ed2Go Online Personal & Professional | 13 | Various | 5/1 – 5/31 |
| Training | | | |
| YKK – Applied Technology | 9 | 1 hr. | 5/1 – 6/30 |
| Professional Testing | 10 | Varies | 5/1 – 6/30 |
| Professional Testing – FAA | 39 | Varies | 5/1 – 6/30 |
| FAA A&P Preparation Course | 4 | 70 hrs. | 5/14 – 5/20 |
| Certified Ethical Hacker Bootcamp | 1 | 72 hrs. | 5/17 – 5/27 |
| Interpersonal Skills | 1 | 6 hrs. | 5/19 |
| Forklift Training | 4 | 8 hrs. | 5/19 |
| Driver's Education | 23 | 36 hrs. | 6/1 – 6/30 |
| Driver Training – Drive Only | 7 | 6 hrs. | 6/1 – 6/30 |
| Ed2Go Online Personal & Professional | 14 | Various | 6/1 – 6/30 |
| Training | | | |
| Ed2Go Online Training | 2 | Various | 7/1-7/27 |
| Ed2Go Online Personal & Professional | 18 | Various | 7/1-7/27 |
| Training | | | |
| Driver's Education | 19 | 36 hrs. | 7/1 -7/30 |
| Driver Training – Drive Only | 14 | 36 hrs. | 7/1 – 7/30 |
| Forklift Training | 2 | 8 hrs. | 7/21 |

DHS/DFCS Training Grant:

| Training Delivered | Number Trained | Length of Course | Training Dates |
|--------------------|----------------|------------------|-----------------------|
| FSGA 1020 | 9 | 77 hrs. | 5/9 – 6/9 |
| FS 1000V | 16 | 147 hrs. | 5/9 – 5/24 |
| FS 1000V | 10 | 147 hrs. | 5/24 – 6/10 |
| TANF Refresher | 38 | 7 hrs. | 6/6 – 6/10 |
| TANF Refresher | 21 | 7 hrs. | 6/13 – 6/15 |
| FSGA 1020 | 10 | 210 hrs. | 6/13 – 7/13 |
| FMGV 2021 | 19 | 98 hrs. | 6/14 – 6/24 |
| FS 1000V | 11 | 147 hrs. | 6/29 – 7/15 |
| FS 1000V | 10 | 147 hrs. | 6/29 – 7/15 |
| FS 1000V | 15 | 147 hrs. | 7/7 – 7/22 |
| FS 1000V | 4 | 147 hrs. | 7/7 – 7/22 |
| FS 1000V | 11 | 147 hrs. | 7/14 – 7/29 |
| FSGA 1020 | 10 | 210 hrs. | 7/18 8/12 |

Adult Education - IET (Truist) Grant:

| Training Delivered | Number Trained | Length of Course | Training Dates |
|------------------------------|----------------|------------------|----------------|
| ServSafe | 46 | 4 hrs. | 5/10 |
| Heartsaver First Aid CPR AED | 9 | 8 hrs. | 5/23 |
| Heartsaver First Aid CPR AED | 8 | 8 hrs. | 5/24 |
| OSHA 10 General Industry | 7 | 10 hrs. | 5/25 – 5/26 |
| Forklift Training | 4 | 8 hrs. | 5/26 |

| Forklift Training | 4 | 8 hrs. | 6/2 |
|-------------------|---|--------|------|
| Forklift Training | 9 | 8 hrs. | 6/9 |
| Forklift Training | 5 | 8 hrs. | 6/16 |
| Forklift Training | 4 | 8 hrs. | 6/23 |
| Forklift Training | 8 | 8 hrs. | 7/28 |

U.S. DoL OSHA Susan Hardwood Grant:

| Training Delivered | Number Trained | Length of | Training |
|---------------------------------|--------------------------------------|-----------|----------|
| | | Course | Dates |
| Fall Protection | 1 (Booker T Washington Center) | 3 hrs. | 5/2 |
| Forklift Training | 5 (2-Clean Control Corp) | 7.5 hrs. | 5/2 |
| Confined Space | 1 (Crown Candy) | 3 hrs. | 5/4 |
| Lockout/Tag Out | 1 (Crown Candy) | 3 hrs. | 5/4 |
| Personal Protective Equipment | 4 (Booker T Washington Center) | 3 hrs. | 5/9 |
| Bloodborne Pathogens | 2 (Booker T Washington Center) | 3 hrs. | 5/16 |
| Hazard Communication | 36 (Food Service Partners) | 3 hrs. | 5/17 |
| Workplace Violence Prevention | 2 (2-Fleenor Paper Co.) | 3 hrs. | 5/23 |
| Electrical Safety | 2 (2-Fleenor Paper Co.) | 3 hrs. | 5/23 |
| Forklift Training | 3 (1-Clean Control Corp;1-JIBE Temp) | 7.5 hrs. | 5/24 |
| Forklift Training | 8 | 7.5 hrs. | 6/7 |
| Bloodborne Pathogens | 2 | 3 hrs. | 6/8 |
| Hazard Communication | 2 | 3 hrs. | 6/8 |
| Forklift Training | 7 | 7.5 hrs. | 6/14 |
| Respiratory Protection | 2 | 3 hrs. | 6/15 |
| Lockout/Tag Out | 3 | 3 hrs. | 6/15 |
| Slips, Trips & Falls | 2 | 3 hrs. | 6/28 |
| Hand & Power Tools | 2 | 3 hrs. | 6/28 |
| Forklift Training | 5 (4-Super Lawn Trucks) | 7.5 hrs. | 6/28 |
| Forklift Training | 4 | 7.5 hrs. | 6/29 |
| Focus 4 Hazards in Construction | 4 | 3 hrs. | 7/8 |
| Forklift Training | 4 | 7.5 hrs. | 7/11 |
| Confined Space | 1 | 3 hrs. | 7/14 |
| Crane Safety | 2 | 3 hrs. | 7/18 |
| Bloodborne Pathogens | 2 | 3 hrs. | 7/18 |
| Forklift Training | 11 (Star Snacks) | 7.5 hrs. | 7/25 |
| Forklift Training | 3 | 7.5 hrs. | 7/27 |

Industry Outreach:

- Robins ALC (Houston)
- Air Force Sustainment Center (Houston)
- 78th Civil Engineering Group (Houston)
- 51st Combat Communications Squadron (Houston)
- Armstrong World Industries (Bibb)
- Hickory Springs Manufacturing (Peach)

- Armstrong World Industries (Bibb)
- Kumho Tire Georgia (Bibb)
- MHI Aviation Inc. (Bibb)
- Qarbon (Baldwin)
- Embraer (Bibb)
- Blue Bird (Peach)
- Centerline Services (Houston)
- Perdue Farms (Houston)
- Georgia Center for Innovation (Fulton)
- GIGA (Bibb)
- Food Service Partners (Baldwin)
- Star Snacks (Bibb)
- Goodwill (Bibb)
- GRESCO (Monroe)
- Gilmer Warehouse & Logistics (Houston)
- Georgia Artisan (Bibb)
- YKK (Bibb)
- Stair South (Putnam)
- City of Fort Valley (Peach)
- Macon-Bibb County Economic Opportunity Council (Bibb)
- Peach County Board of Commissioners (Peach)
- Gro-Tec (Putnam)
- EMICC (Houston)
- Macon Transition Center (Bibb)
- Macon-Bibb County Human Resources (Bibb)
- Mil-Spec Packaging (Bibb)
- Wilco Machine Works (Bibb)
- Middle GA Community Action Agency (Houston)
- Zschimmer & Schwarz (Baldwin)
- Greater Macon Chamber of Commerce (Bibb)
- SERVPRO (Putnam)
- Fouts Bro (Baldwin)

Community Outreach:

- Robins Regional Chamber Business After Hours
- Macon-Bibb County Industrial Authority Board Meeting
- OneMacon Meeting
- Perry Area Chamber of Commerce Board of Directors Meetings
- Macon-Bibb County Industrial Authority Partners Luncheon
- Perry Houston County Airport Grand Opening
- Middle Georgia Economic Alliance MGEA Works Meeting
- National Defense Industrial Association (NDIA) Meeting

- Twiggs County Family Connection
- Byron Community Job Fair
- Museum of Aviation
- Leadership Robins Region
- Society for Human Resource Management (SHRM)
- WorkSource Macon-Bibb Board Meeting
- Robins Regional Chamber Eggs & Issues
- Houston County Career Academy Board Meeting
- Macon-Bibb County Industrial Authority Strategic Planning Retreat
- OneMacon Talent & Education Working Group
- Booker T. Washington Community Center
- Milledgeville/Baldwin County Chamber of Commerce
- Putnam County Chamber of Commerce
- Peach Regional Chamber of Commerce
- Macon-Bibb Economic Opportunity Council Board Meeting
- Forsyth-Monroe County Chamber of Commerce Business After Hours
- Boys & Girls Club of Central Georgia Board Meeting
- Dooly County Chamber of Commerce- Annual Awards Luncheon
- Putnam County Chamber of Commerce State of Business Development Presentation

Facilities:

- Over 1,100 visitors utilized the facilities at the Warner Robins campus during the months of May,
 June, and July including Grove Church, Houston County Board of Elections, Robins Air Force Base
 Community Action Team, Robins Air Force Sustainment Center, Warner Robins Area Transportation
 Study Policy Committee, American Red Cross, Pulaski County Executive Committee Archway
 Partnership, Community Foundation of Central Georgia, Warner Robins Air Logistics MXSG, Warner
 Robins Logistics OBH, Robins Air Force Base 402 MXSS/MXDXB, Kumon Math and Reading Center of
 Warner Robins, TCSG Office of Adult Education, Georgia Tech, Warner Robins Police Department
 S.W.A.T Team, and Houston County Volunteer Medical Clinic Board.
- Over 1,275 visitors utilized the facilities at the Macon campus during the months of May, June, and
 July including Tractor Supply, Hutchings College & Career Academy, TCSG Special Populations Peer
 Group, Armstrong World Industries, Interfor, Middle Georgia Woodworkers Association, Georgia
 Chapter Vibration Institute, Macon-Bibb County Industrial Authority, Irving Tissue Company, MidSouth
 Community Federal Credit Union, Greater Macon Chamber of Commerce, Nichiha USA, TCSG
 Institutional Effectiveness Peer Group, MGEA Works, Cherry Blossom Festival, Middle Georgia RESA,
 Georgia Gerontology Society, and Real Impact Center (Girl Power STEM Camp).
- Over 270 visitors utilized the facilities at the Milledgeville campus during the months of May, June, and July including Milledgeville/Baldwin Chamber of Commerce, City of Milledgeville, Communities in Schools, Georgia Department of Juvenile Justice, Georgia Municipal Association, Comfort Farms, Milledgeville MLS, Baldwin County Sheriff's Department, One UP, and American Red Cross.

EXECUTIVE VICE PRESIDENT DIVISION

CGTC BOARD OF DIRECTORS MEETING



Enrollment Services, Marketing, and Public Relations Update

Report Date: August 5, 2022

Meeting Date: August 10, 2022

Prepared By: Dr. Janet Kelly, Assistant Vice President for Enrollment Services, Marketing, and Public Relations

Enrollment and Registration

Summer Semester 2022

Summer semester registration is complete and the End of Semester reporting deadline is Aug. 16, 2022

A final enrollment summary comparison for Summer 2021 and 2022 is shown in the chart below

| Summer | Overall | Credit | HS | DCOR |
|------------|---------|--------|-----|------|
| 2021 | 4008 | 3169 | 477 | 362 |
| 2022 | 3877 | 2854 | 654 | 369 |
| Difference | -131 | -315 | 177 | 7 |
| | -3% | -10% | 37% | 2% |

Fall Semester 2022

Fall semester registration for credit, DOC, and HS students is ongoing

A comparison of gross registrants for Fall 2021 and 2022 is shown in the chart below as of August 5, 2022

| Fall | Overall | Credit | HS | DCOR |
|------------|---------|--------|-------|--------|
| 2021 | 5880 | 4766 | 904 | 210 |
| 2022 | 5883 | 4544 | 1154 | 185 |
| Difference | 3 | -222 | 250 | -25 |
| | 0.1% | -4.7% | 27.7% | -11.9% |

| | | | | | Dual | | | Adult | | |
|-----------|-------------------------------|--------|-----------|----------|------------|-----------|-----------|-----------|--------|--------|
| | Student Type → | | Beginning | Transfer | Enrollment | Returning | Transient | Education | DAP | Total |
| Start | | Record | Record | Record | Record | Record | Record | Record | Record | Record |
| Term ↑ | Application Status ↑ | Count | Count | Count | Count | Count | Count | Count | Count | Count |
| Fall 2022 | Incomplete | 0 | 738 | 424 | 423 | 412 | 41 | 27 | 11 | 2076 |
| | Reviewed | 0 | 223 | 95 | 170 | 83 | 0 | 1 | 1 | 573 |
| | Complete-Preliminary Decision | 0 | 58 | 11 | 43 | 7 | 0 | 0 | 0 | 119 |
| | Complete - Decision Made | 1 | 1048 | 610 | 1761 | 795 | 2 | 7 | 16 | 4240 |
| | Withdrawn | 0 | 148 | 64 | 68 | 103 | 11 | 3 | 1 | 398 |
| | Complete - Pending Review | 0 | 40 | 4 | 64 | 7 | 0 | 0 | 0 | 115 |
| | Deferred | 0 | 0 | 0 | 1 | 0 | 0 | 0 | 0 | 1 |
| Subtotal | | 1 | 2255 | 1208 | 2530 | 1407 | 54 | 38 | 29 | 7522 |
| Total | | 1 | 2255 | 1208 | 2530 | 1407 | 54 | 38 | 29 | 7522 |

21

Additional Updates:

- Project Harvest process has been updated to assist advisors with registering accepted students.
- Financial Aid unit is continuing to deliver student emergency aid grants to all eligible students each semester.
 - o In fall, amounts will increase from \$325 to \$350 for Pell-eligible students, and from \$321 to \$345 for non-Pell-eligible students.
 - o Dual enrollment and eligible Adult Ed students will continue to receive \$100 each semester.
- The Marketing and PR team has developed new commercial and social media campaigns that began running in late May.
- Dual Enrollment student registration is ongoing and won't be complete until at least mid-September.
 - The College has seen increased interest in SB2 programs, as well as the regional aerospace program at the ATC.

EXECUTIVE VICE PRESIDENT DIVISION

CGTC BOARD OF DIRECTORS MEETING



VECTR Update

Report Date: August 1, 2022

Meeting Date: August 10, 2022

Prepared By: Col. Don Layne (Ret.), Chief Operating Officer, GA VECTR Center

Section I - Events Held at the VECTR Center or VECTR Participated in This Month:

- Conducted first ever CLEP-A-THON testing campaign for Robins AFB enlisted members to complete their Community College of the Air Force Associate Degrees, July 25—29
- Local Georgia Department of Labor representative resumed weekly visits to assist veterans with employment activities—this service was suspended in April 2020
- Hosted ongoing WR-ALC Hiring Drive for mechanics and technicians, July 25-29
- Ms. Bacon from Unite US visited to discussed expanding local partners, July 28
- Virtual meeting with Council on Criminal Justice, Veterans Justice Commission to explore what parts of the VECTR model can be applied to other agencies for veterans in the criminal justice system, July 28
- Virtual meeting with Amon Martin, Pennrose Properties, to begin fund raising effort to replenish funds for the VECTR student apartments in Gateway Pointe, July 29

Section II - Services Provided at the VECTR Center this Month, Academic Year, and since Opening:

| Service Area | July 2022 | AY 2023 | August 2016 to Present |
|---------------------------------|--------------|------------|---------------------------|
| Career Coaching | 34 | 34 | 3,943 |
| Community Resources | 29 | 29 | 2,698 |
| Education-Financing | 47 | 47 | 2,611 |
| Testing Center | 185 | 185 | 6,069 |
| Entrepreneurship | 226 | 226 | 7,895 |
| Department of Labor (DOL) | 0 | 0 | 880 |
| Education-CGTC/TCSG | 98 | 98 | 3,813 |
| Education-USG | 0 | 0 | 691 |
| United Way - Mission United | 24 | 24 | 1,159 |
| WIOA | 3 | 3 | 425 |
| Veterans Service Officers (VSO) | 865 | 865 | 54,136 |
| VA Health Enrollment | 144 | 144 | 2,067 |
| Other | 429 | 429 | 11,444 |
| Totals | 2,084 | 2,084 | 97,831 |

Section III - CGTC Classes Conducted at the VECTR Center this Month:

| Name | Number Enrolled | Length of Course (Weeks) | Training Dates |
|--------------------------------|--------------------|--------------------------------|----------------|
| Welding | 13 | 15 | 6/6 - 9/23 |
| HVAC | 13 | 15 | 6/6 - 9/23 |
| Industrial Systems Maintenance | 13 | 15 | 6/6 - 9/23 |
| Electrical Construction | 12 | 15 | 6/6 - 9/23 |
| CDL- Summer Cohort 1 | 7 | 5 | 6/6 - 7/14 |

Section IV - Workshops Conducted at the VECTR Center this Month:

| Name | Organization | Number Trained | Training Date |
|------------------------------|--------------|-------------------|---------------|
| Medicare Information Session | Humana | 34 | 7/28/2022 |
| USA Jobs Resume Workshop | M. Rodriguez | 10 | 7/1 - 7/31 |

Section V - Veterans Business Outreach Center (VBOC) Events this Month:

| Event | Event Type | Location | Number Trained | Training Dates |
|----------------|------------|------------------------------------|-------------------|-------------------|
| Boots-to- | In-Person | | | |
| Business (B2B) | | Fort Jackson, SC | 15 | 7/6 - 7/7 |
| B2B | In-Person | Robins AFB, GA | 15 | 7/6 - 7/7 |
| Reboot | Virtual | GA VECTR | 22 | 7/12 |
| B2B | In-Person | Fort Benning, GA | 13 | 7/12 - 7/13 |
| Outreach | In-Person | 116 th Air Control Wing | 20 | 7/19 |
| B2B | In-Person | Charleston AB SC | 11 | 7/19 - 7/20 |
| B2B | In-Person | Kings Bay NSB | 10 | 7/21 - 7/22 |
| B2B | In- Person | Fort Stewart, GA | 14 | 7/26 - 7/27 |
| B2B | In-Person | Fort Gordon, GA | 17 | 7/27 - 7/28 |
| Total | _ | | 138 | |

Section VI – Student Recruiting Outreaches Conducted by VECTR Team this Month:

| Event Name | Event Type | Location | Number of Attendees | Dates |
|-----------------------|------------|--------------|------------------------|-------|
| Career Skills Program | In Person | Hunter AAF | 9 | 7/6 |
| (CSP) Briefing | | | | |
| CSP Briefing | In Person | Fort Stewart | 25 | 7/7 |
| CSP Briefing | In Person | Hunter AAF | 16 | 7/13 |
| CSP Briefing | In Person | Fort Stewart | 35 | 7/14 |
| CSP Briefing | Virtual | Fort Gordon | 12 | 7/19 |
| Connection Event | In Person | Fort Benning | 12 | 7/20 |
| CSP Briefing | In Person | Hunter AAF | 16 | 7/20 |
| CSP Briefing | In Person | Fort Stewart | 36 | 7/21 |
| Robins Pre-Separation | In Person | Robins AFB | 20 | 7/26 |
| Briefing | | | | |
| CSP Briefing | In-Person | Fort Stewart | 36 | 7/27 |
| Robins Pre-Separation | In-Person | Robins AFB | 12 | 7/29 |
| Briefing | | | | |
| Total | 217 | | | |



Institutional Advancement Update CGTC Board of Directors Meeting

Report Date: August 1, 2022

Meeting Date: August 10, 2022

Prepared By: Ms. Tonya McClure, Assistant Vice President for Advancement

Events

- Casino Night Fundraiser
 - o Cancelled
 - Pursing other revenue streams
- Board of Trustees Meeting
 - o August 18
 - o Macon campus
- Alumni Network
 - o Plans underway for fall career event

Special Projects

- Project Achieve (\$200,000 anonymous gift)
 - Spring awards \$62,947
 - Summer awards \$35,700 (final totals pending)
 - Fall awards pending
- Fall Semester Scholarship Awards
 - o Tuition: \$29,500
 - Textbook/tools: \$24,000
- Operational
 - Facilities
 - Jones Center
 - · Ongoing roof maintenance
 - Bookstore
 - Awaiting quote for permanent solution to reoccurring sewage issue
 - Vacancies
 - Director of Development
 - Development Specialist



Institutional Effectiveness Update CGTC Board of Directors Meeting

Report Date: July 28, 2022

Meeting Date: August 10, 2022

Prepared By: Ms. Deborah Burks, Vice President for Institutional Effectiveness

Accreditation

Programmatic Accreditation

COGNIA Accreditation – The CGTC Academy

The College received full accreditation from Cognia for The CGTC Academy the first of its kind for the Technical College System of Georgia. The Academy houses high school programming under two pathways. The Dual Achievement Program Pathway servicing students aged 16-21 with traditional high school programming awarding a Georgia high school diploma and Career Plus High School Equivalency Pathway servicing students aged 21 and over awarding an equivalency diploma. The following accreditation statement is located on the Academy website as required by Cognia.

The Central Georgia Technical College/CGTC Academy is accredited by Cognia through the NCA CASI, NWAC and SACS CASI. Accreditation awarded June 17, 2022. Valid through June 30, 2027

Institutional Accreditation

Notice was received from the Board of Trustees of SACSCOC (Southern Association of Colleges and Schools Commission on Colleges) that CGTC successfully defended compliance with all Fifth-Year Interim Report standards therefore maintaining accreditation status through 2026. During the Fifth-Year review the College was also found in compliance with its new off-campus instructional sites since the last decennial review and Quality Enhancement Plan (QEP) activities. For more information on the College's accreditation status visit https://www.centralgatech.edu/about-cgtc/ accreditation where notifications of accreditation for the institution and its accredited programs are displayed for consumer information.

IE Staff (David VanLandingham, Director for Research and Compliance) and Academic Affairs Staff (Dr. Patricia Wynne, Associate Dean, Health Sciences) attended the SACSCOC Institute on Quality Enhancement and Accreditation Conference held in Orlando, FL, July 17-20, 2022. The staff's attendance and participation in the conference leads to better understanding of promising practices towards maintaining compliance with SACSCOC's accreditation standards.

Assessment and Planning

Operational planning and student learning outcome planning – responsible persons for planning were advised and provided technical assistance by the IE Division personnel to ensure adherence to the College's planning schematic. Faculty and staff responsible for planning should be closing out FY2022 plans and preparing FY2023 goals. TCSG Knowledge Management System data reports should be final late September for those goals relying on institutional data reports while all other plans should be finalized. Faculty are in the process of reviewing 2022 student learning outcome (SLO) results and selecting outcomes that require additional assessment along with new outcomes for the FY2023 planning cycle.

Grants

Perkins V

FY2023 Perkins budget - \$1,625,612.00; Funding supports programs and services. As an example, equipment initially approved for purchase in FY2023 include:

- Cavitron Jet Plus packages and Hygienist Operator Stools for the Dental Hygiene program
- Brake lathe and tool boxes for the Automotive program
- Stretcher, EMS manikin, and patient monitor simulator for the Paramedic program
- MicroScan autoSCAN-4 Standardized ID/AST System for the Clinical Laboratory program
- Trainers for the Engineering program
- CNC lathe for the Machine Tool program
- Hydraulic sheer and CNC plasma cutter for the Welding and Joining program
- Fire Detection and Extinguishing Training System for the Aviation Maintenance program

Funding is also budgeted to support special population students with laptops and lending library books and supplies and faculty and staff professional development activities.

NEW Veterans Business Opportunity Center (VBOC) Option Year 4

Small Business Administration

\$515,421

- Provides funding for training and counseling veteran small business owners and entrepreneurs
- Option Year 4 award notification received May 2022 for performance period May 2022 April 2023
- Performance for May-June 2022
 - o Conducted 15 B2B/Reboot sessions with a total of 236 participants
 - o Provided counseling services to 152 veteran clients
 - o Participated in 6 Outreach events with a total of 197 attendees
- Advertising for grant-funded VBOC instructor position

AmeriCorp VISTA

Corporation for National and Community Service \$67,750

- Three active VISTA Member (A. Loisy, C. Curtis, K. Jones) and one additional open VISTA position
- Submitted Annual Report documenting efforts through the TEAMS Outreach Center to ensure college students with academic barriers break the cycle of poverty by providing wraparound supports that help them complete workforce training that leads to employment.
 - o Number of individuals served Achieved 144% of goal (Actual 794, Goal 550)
 - Number of individuals with improved job readiness Achieved 156% of goal (Actual 257, Goal 165)
 - Number of students earning a post-secondary degree or certificate Achieved 107% of goal (Actual 59, Goal 55)

CCAMPIS (Child Care Access Means Parents in School) Grant

Dept. of Education \$127,979

- Provides funding for childcare tuition of Pell-eligible CGTC students, personnel, professional development, supplies, family resources, and accreditation expenses
- Project Manager participated in two trips to Gwinnett Technical College to receive classroom furniture, manipulatives, children's books, and teaching materials transferred from their child development center, which closed in May 2022. Many items supplemented current inventory in the CGTC child development centers and other items will be used in the future expansion in Macon.
- Grant performance period concludes September 30, 2022.

Commercial Motor Vehicle Operator Safety Training (CMVOST) Grant

Dept. of Transportation

\$42,252

- Provides funding for tuition and fees to support military-affiliated students enrolled in the Commercial Truck Driving program
- Performance Report for Quarter 3 submitted in July 2022
 - o 25 military-affiliated participants, 11 graduated, 9 passed CDL exam to date
- Grant performance period concludes September 30, 2022.

Enhancing Agricultural Opportunities for Military Veterans Grant

Dept. of Agriculture/ Subaward through STAG Vets, Inc. \$750,000 total; \$391,914 subaward

- The Ag Tech to Success Project is intended to provide Georgia's veterans with the training required to become agricultural technicians, agribusiness entrepreneurs, and/or independent farmers
- Provides funding to develop and offer Sustainable Small Farm and Agriculture Technician TCC at the Milledgeville Campus
- Performance Report for Quarter 3 submitted in July 2022
 - o 11 students enrolled to date, 4 program graduates
 - o 2 new students are registered for Fall semester
- External Evaluator began conducting follow-up interviews with program completers;
 - -What are your future plans for agribusiness?
 - "I started a non-profit called Regeneration 360 to get youth involved with agriculture. I'll be able to teach them how they can be self-sustainable and also create a business."
 - Program Graduate and Military Veteran Douglas Womack

Law Enforcement Training Grant

Georgia Criminal Justice Coordinating Council

\$45,450

- Provides funding for supplies to support scenario-based, hands-on training for Campus Police in use of force and de-escalation
- Final Performance Report submitted in July 2022
 - o 8 Campus Police Officers participated in multiple training sessions
 - o March 29-30, 2022 Scenario-based, hands-on training
 - o March 26, 2022 Multi-agency Community Engagement Training exercise
 - o Nov 22-23, 2021 Use of Force training and Criminal Procedure (Tiers of Contact) training

Predominantly Black Institutions (PBI) Competitive Grant Program

Dept. of Education \$599,637 annually; \$2,998,185 total

Performance Period: October 1, 2021 - September 30, 2026

- Provides funding to improve the outcomes of African American male students through the development of
 quality digital learning resources, increased access to wraparound student support services, and enhanced
 educational opportunities in STEM and Heath Science programs
- Five faculty members completed the CGTC Video Production training series; 38 others are enrolled
- Submitted Midyear Progress Report in May 2022 on African American males in STEM and Health Science programs
 - o Enrollment 730 unduplicated in Fall and Spring AY2022
 - o Persistence from Fall to Spring semester 59% (326 Spring/ 551 Fall semester)
 - \circ Completion/Transfer rate -21% (113/551)

Predominantly Black Institutions (PBI) Formula Grant Program

Dept. of Education \$489,611 annually; \$2,448,055 total

Performance Period: October 1, 2021 – September 30, 2026

- Provides funding to improve the outcomes of Black American students, with a focus on the Early Childhood Care and Education (ECCE) program, and enhancements to wraparound student support services including the Library and Academic Success Center.
- ECCE Program Chairs established plan to increase class visits to on-campus Child Development Centers for observation activities and to increase internship participation at those sites
- Submitted Midyear Progress Report in May 2022 on Black American students in the ECCE program
 - o Enrollment 168 unduplicated in Fall and Spring AY2022
 - o Persistence from Fall to Spring semester 53% (74 Spring/ 139 Fall semester)
 - Associate Degree Graduates 3

Rural Postsecondary Education & Economic Development (RPED) Grant

Dept. of Education \$488,525

- Provides funding to improve outcomes for dual enrolled students from rural high schools
- Performance Report for Quarter 2 submitted in July 2022
 - o Grant-funded position, Dual Enrollment Success & Engagement Specialist filled April 2022
 - Served as a presenter at Jones County High School "Senior Retreat" and provided information to 72 dual enrollment students transitioning to CGTC after graduation.
 - o Dual Enrollment Laptop Lending Library launched with ten grant-funded laptops
- Meeting with Federal Project Officer scheduled for August 2022

Strengthening Institutions Program (SIP)

Dept of Education \$2,216,705 total

- Provides funding to increase enrollment, retention, and completion rates of CGTC students with an emphasis on at-risk students, veterans, women, and men of color.
- Grant-funded purchases included instructional supplies for the Welding program and trainers for the Air Conditioning program at VECTR

Susan Harwood Capacity Building Grant Follow-on

Dept. of Labor \$119,392

Performance Period: October 1, 2021 - September 30, 2022

- Provides funding for CGTC Economic Development to offer free OSHA training to small businesses and targeted populations through the Regional Safety Training Center for the Construction, Manufacturing, Transportation, and Warehousing industries.
- Performance Report for Quarter 3 submitted in July 2022
 - o Exceeded goals for number of trainees and training contact hours in Quarters 1, 2, & 3
 - O Quarter 3 Number of trainees Achieved 160% of goal (Actual 128, Goal 80)
 - O Quarter 3 Training contact hours Achieved 150% of goal (Actual 631.5, Goal 420)
- Grant performance period concludes September 30, 2022.

Grant Applications

- Aviation Maintenance Technical Workers Workforce Development Grant Program [FAA] \$471,770 to enhance the delivery of avionics instruction through the integration of NIDA trainers
- CCAMPIS (Child Care Access Means Parents in School) Grant [Dept of Education] \$1,754,788 to support four years of childcare tuition and resources for Pell-eligible student-parents
- STEM Community College Consortium Cooperative Agreement [Dept of Defense]
 Lead applicant: The Lemelson-MIT Program at the Massachusetts Institute of Technology
 \$667,346 to enhance STEM pathways with an initial focus on autonomous vehicles, drones, robotics
- Susan Harwood Capacity Building Grant [Dept of Labor]
 \$174,6000 to support OSHA safety training for Agriculture and Healthcare industries

Student Success

TEAMS Outreach Center

In an effort to make TEAMS Outreach Center (TOC) services more convenient for CGTC students, a self-alert submission link has been added to the College's single sign-on dashboard.

• Submission of early alerts by faculty and utilization of self-alerts continue to increase. Summer semester alerts increased by 70% from Summer 2021 (301) to Summer 2022 (513). Between AY2020 and AY2022, total alerts increased by 48% from 1,346 to 1,997.

Three Year Trend Data – Alerts by Semester

| Academic | Fall Semester | Spring Semester | Summer | Total |
|----------|---------------|-----------------|----------|-------|
| Year | | | Semester | |
| AY2022 | 596 | 888 | 513 | 1,997 |
| AY2021 | 627 | 686 | 301 | 1,614 |
| AY2020 | 448 | 535 | 363 | 1,346 |

The TEAMS Outreach Center (TOC) manages *The Greatest Need Fund (TGNF)*, which assists CGTC students by providing financial support for academic needs or when they need assistance with unexpected, unforeseen, and unavoidable emergency expenses surrounding situations that may otherwise prevent them from continuing their education at CGTC. Currently enrolled students may apply for funds when they have exhausted all other resources. Students must complete the TGNF application and be approved by the TOC Advisory Committee to receive funding. Rising gas prices have created transportation challenges for full time students required to attend class and or clinicals five days a week. There has been an increase in the requests for housing and transportation assistance between the spring and summer semester.

- The TOC Advisory Committee approved 16 applications during Spring semester for needs related to transportation, licensure exam fees, and utilities.
- All 16 students were able to graduate in Spring semester or reenroll Summer semester. Two students receiving financial assistance with the cost of the dental hygiene licensure exam were successful and resulted in the program achieving a 100% pass rate.
- The TOC Advisory Committee approved 19 applications during Summer semester for needs related to transportation, housing, utilities, childcare, licensure exam fees, and screening fees for clinicals.

REACH Student Organization

REACH students have volunteered at multiple events in 2022 including the Cherry Blossom Festival, Multiagency Disaster Drill, and Keeping Macon Bibb Beautiful community cleanup event.

Rolandria Tolbert, IE Project Specialist/ REACH Coordinator participated in a Titan Talk Podcast with guests Barry Smith, REACH student, and his mother, Alice Smith, to share the impact of REACH activities on the academic success and leadership development of male students of color.

REACH hosted an alumni event on July 19, where former participants shared how REACH activities and mentoring helped them graduate from CGTC and become successfully employed.

REACH Summer Session Dates & Topics

| Date | Session # | Topics |
|------------------|-----------|---|
| Thursday, May 26 | M&G | REACH Intro Session: "REACH: Who Are We?" |
| Tuesday, June 7 | SS#1 | Thinking Out the Box (Non-traditional Programs) |
| Tuesday, June 21 | SS#2 | Men Speak – Courageous Conversations with Counselor Lee |
| Tuesday, July 12 | SS#3 | The Power of Thoughts, Author Jeremy Tolbert |
| Tuesday, July 19 | SS#4 | CGTC Alumni Feature: Where are they now? |

Professional Development/Special Projects

Professional Development Activities

| Total PD Participants | 562 |
|------------------------------------|------------------|
| Slideshow views | 3,635 views |
| WebEx Recorded sessions | 109 participants |
| Total internally provided sessions | 110 sessions |
| Total hours reported | 5,224 hours |

Occupational Program Curriculum Reviews AY2022

| Occupational Program | In Progress | At Peer Review | Completed |
|--|-------------|-----------------------|-----------|
| Automotive | | X | |
| Barbering | | | X |
| Business Management | | | X |
| Business Technology | | | X |
| Cardiovascular Technology | | | X |
| Carpentry/Cabinetmaking | | X | |
| Commercial Truck Driving | | X | |
| Computer Information Technology | | | X |
| Criminal Justice Technology | | | X |
| Dental Assisting | | | X |
| Electronics Technology | | | X |
| Hemodialysis Patient Care | | | X |
| Industrial Systems Technology | | | X |
| Medical Assisting | | | X |
| Paramedicine | | | X |
| Pharmacy Technology | | | X |
| Practical Nursing | | | X |
| Precision Machining and Manufacturing Technology | | | X |
| Radiologic Technology | | | X |

Occupational Program Curriculum Review Schedule

FY2023 Occupational Program Curriculum Review Schedule

| Fall 2022 | Spring 2023 |
|--------------------------------|---------------------------------|
| Polysomnography | Aviation Maintenance Technology |
| Certified Nursing Assistant | Accounting |
| Construction Management | Clinical Lab Tech |
| Nursing RN | Engineering |
| Logistics Management | Surgical Technology |
| Aircraft Structural Technology | Cosmetology |
| Welding | Paralegal Studies |
| Banking and Finance | |
| Orthopedic Technology | |
| Early Childhood | |
| Dental Hygiene | |
| Auto Collision Repair | |
| Air Conditioning | |

The **Division of Institutional Effectiveness** is responsible for coordination and oversight of evaluation and planning processes that support mission fulfillment, quality assurance, and adherence to accreditation principles. Research and evaluation responsibilities are conducted to support collegiate planning, policy formation, and decision-making.

Institutional performance publications and Consumer Information for Federal Disclosure may be found by visiting the following websites:

https://www.centralgatech.edu/ie/publications

https://www.centralgatech.edu/ie/consumer-information



Student Affairs Update CGTC Board of Directors Meeting

Report Date: August 4, 2022

Meeting Date: August 10, 2022

Prepared By: Dr. Craig Jackson, Vice President for Student Affairs

Career Services

The office continues to serve students by offering financial support through WIOA (Workforce Innovation and Opportunity Act). The office is preparing for Career Fairs and workshops to assist regional employers with hiring. Career services will be moving to a new location in September on the Macon campus (J-189).

Campus Life

Campus Life is planning for a College Field day event for the fall semester. Working on new looks for fall semester by placing cornhole toss boards on all campuses and a few sites. Establishing identified walking trails on each campus and adding beach volleyball courts.

Campus Life will host a campus wide resource day:

- August 30th Milledgeville
- August 31st Macon
- September 1st Warner Robins

Counseling Department

The department continues to conduct Mental Health First Aid training for faculty & staff. The department is currently seeking to expand its brand to include wellness in order to focus on the students' total wellbeing.

CGTC Academy Dual Achieve Program (DAP)

CGTC is one of five TCSG institutions that will serve as pilot programs. The purpose of the Academy is to provide an opportunity for individuals to earn a high school and college credential in an effort to prepare them for in-demand careers within our eleven-county service area and throughout the state of Georgia. Currently registering students for the fall semester and successfully had five students complete summer semester.

Athletics

Men and Women Basketball are gearing up for the season as they complete their rosters. Cross Country is in the rebuilding stages as several runners moved on from last year. Looking forward to this season under new head Coach Antonio Harris.

Congratulations are in order as CGTC had five student-athletes earn NJCAA All-Academic honors for 2021-2022.

NJCAA All-Academic First Team

Shalom Osoba | Sophomore | Men's Basketball

NJCAA All-Academic Second Team

Mark Vance Jr. | Sophomore | Men's Basketball

NJCAA All-Academic Third Team

Haneefat Adanijo | Freshman | Women's Basketball Pressley Pittman | Freshman | Women's Cross Country Jomar Richards | Sophomore | Men's Basketball

For the second-consecutive year, the CGTC men's basketball program has been recognized as an NJCAA Academic Team of the Year. The Titans earned a 3.44 GPA for the 2021-22 academic year, the fourth-highest GPA in the NJCAA for men's basketball.